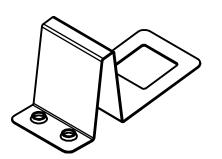


# WEEB<sup>®</sup> WASHER

### INSTALLATION INSTRUCTIONS For ERCAM HL12 Single-Axis Solar Tracker System Only

Burndy LLC recommends that the sufficient details of the installation be submitted to the AHJ for approval before any work is started.





WEEB-SSF

WEEB-LUG-6.7



Products are tested to UL 467, CAN/CSA-C22.2 No. 41 US/ Canadian standards for safety grounding and bonding equipment.





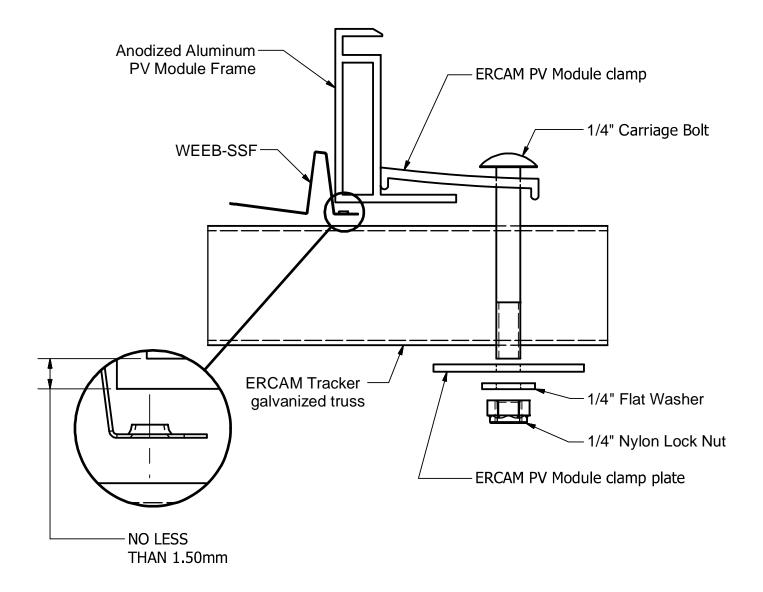
Document Number 50028040 Rev E © 2014 BURNDY LLC. Page 1 of 6



# WEEB-SSF COMPATIBILITY

The WEEB<sup>®</sup> washer family of products can be used to bond anodized aluminum, galvanized steel, steel and other electrically conductive metal structures. All installations shall be in accordance with NEC requirements in the USA and with CSA C22.1 in Canada. The WEEB<sup>®</sup> washers are for use with modules that have a maximum fuse rating of less than 25A.

Certain module frames do not have enough structural strength to withstand the force required to embed a WEEB<sup>®</sup> washer. These frames will deform and therefore not allow sufficient penetration of the WEEB<sup>®</sup> washer teeth. The general requirements for minimum module frame thickness of "boxed" type module frames are illustrated below. For more information regarding module compatibility, please see the technical documents section of our website.



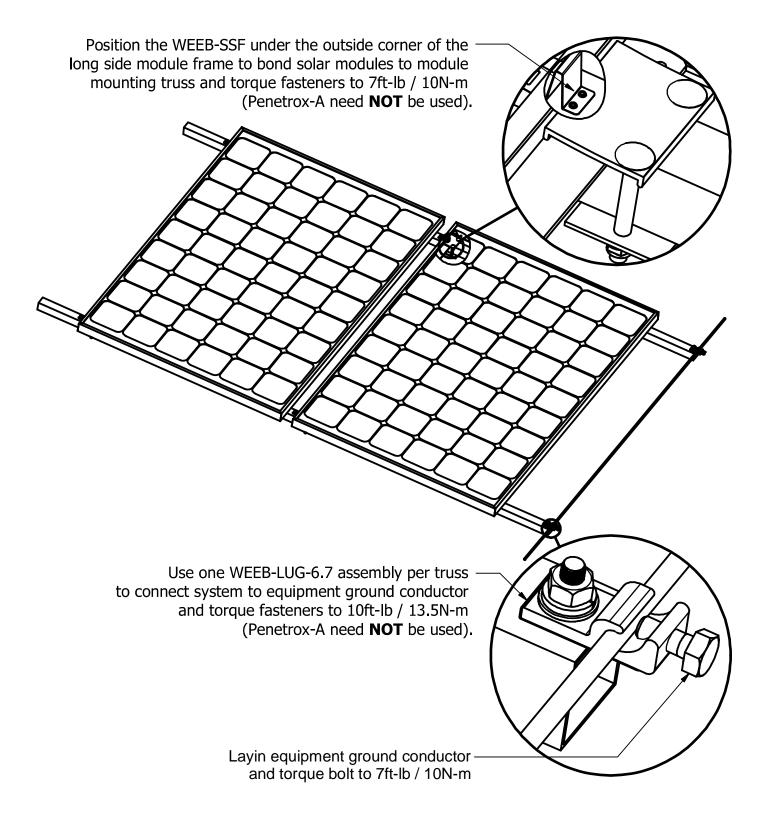
#### Note:

Inspect each module frame used with a WEEB<sup>®</sup> device to ensure that the bottom mounting face of the frame is flat, and that there are no hindrances to embedding WEEB<sup>®</sup> washer teeth. Do not use a module with a frame that prevents the WEEB<sup>®</sup> washer teeth from embedding fully.





# SYSTEM OVERVIEW



#### Important notes:

1. The NEC section 690.43 states "Exposed non-current carrying metal parts of module frames, equipment, and conductor enclosures shall be grounded in accordance with 250.134 or 250.136(A) regardless of voltage".

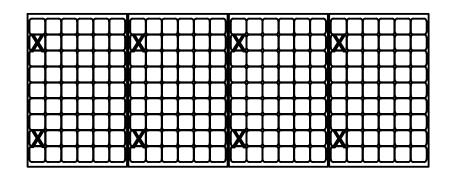


Document Number 50028040 Rev E © 2014 BURNDY LLC. Page 3 of 6



### WEEB-SSF LAYOUT

#### **EVEN NUMBER OF MODULES IN ROW**



**X** DENOTES PLACES TO INSTALL WEEB-SSF

COLUMN X [ROW X 2] = C X [R X 2] = 4 X [1 X 2] = 8

WEEB-SSF NEEDED = 8

#### ODD NUMBER OF MODULES IN ROW

X			X					X		X		
		B										
X		H			X		H		$\mathbb{H}$	X	$\frac{1}{2}$	

X DENOTES PLACES TO INSTALL WEEB-SSF

COLUMN X [ROW X 2] = C X [R X 2] = 5 X [1 X 2] = 10

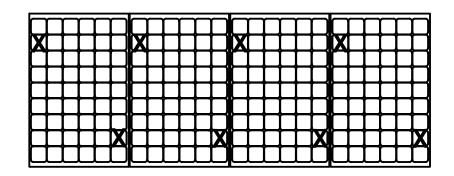
WEEB-SSF NEEDED = 10





### ALTERNATE WEEB-SSF LAYOUT

#### **EVEN NUMBER OF MODULES IN ROW**



X DENOTES PLACES TO INSTALL WEEB-SSF

COLUMN X [ROW X 2] = C X [R X 2] = 4 X [1 X 2] = 8

WEEB-SSF NEEDED = 8

#### ODD NUMBER OF MODULES IN ROW

X				X				X							X		<b>H</b>	┥	
													$\exists$	M					
			X				X				X			X					X

X DENOTES PLACES TO INSTALL WEEB-SSF

COLUMN X [ROW X 2] = C X [R X 2] = 5 X [1 X 2] = 10

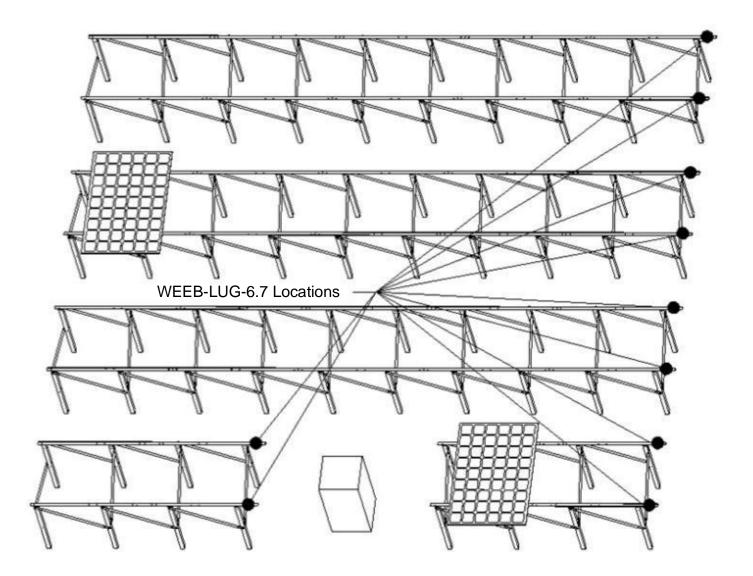
WEEB-SSF NEEDED = 10





## **WEEB-LUG-6.7 LOCATIONS**

Install WEEB-LUG-6.7's at the following marked locations.



#### **Customer Service Department** 7 Aviation Park Drive

Londonderry, NH 03053 1-800-346-4175 1-603-647-5299 (International)



Document Number 50028040 Rev E © 2014 BURNDY LLC. Page 6 of 6

