SENSORS

Catalog & Application Guide







SENSORS

Hubbell Control Solutions (HCS) offers one of the industry's broadest selections of Occupancy/Vacancy Sensors. Utilizing the embedded IntelliDAPT® technology, HCS Sensors analyze the controlled area to make automatic adjustments in both sensitivity and timing settings for optimal performance, energy savings and maintenance-free operations. For more information, visit the literature section of our website at hubbellcontrolsolutions.com.

TABLE OF CONTENTS

- 4 Energy Conservation
- **6** Code Compliance
- 8 OMNI®
- 12 LightOWL®
- **16** LightHAWK®
- **20** WAS
- **24** IntelliDAPT Technology
- **26** Sensor Technology
- **28** Application Solutions
- **44** Design Guide
- **58** Technical Support









ENERGY CONSERVATION AT THE FOREFRONT

A significant energy conservation movement has been established across the globe in the form of local, state and national programs, standards and codes that call for energy efficiency in both commercial and residential buildings. These codes and standards include:

- LEED® (Leadership in Energy and Environmental Design) certification in new and renovated facilities through the U.S. Green Building Council (USGBC) promotes sustainable building design.
- California Energy Commission's (CEC) Title 24 program enforces stringent standards and regulations to reduce energy consumption, including automatic lighting control and shut-off.
- ASHRAE/IESNA 90.1 energy efficiency code requires interior lighting in buildings larger than 5000 sq. ft. to be controlled with automatic devices.
- IECC® (International Energy Conservation Code) compliance requires automatic shut-off of lighting which is now adopted by most states in some form.

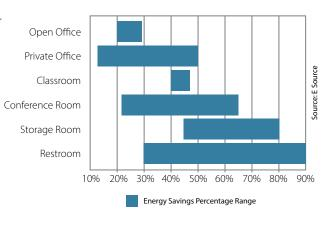
As energy concerns increase, the "greening" of commercial and residential buildings will continue through more stringent standards and additional energy conservation initiatives like the EPA's ENERGY STAR program and the 2030 Challenge that aims to reduce energy use by 50% by 2030.

OCCUPANCY SENSORS PLAY A KEY ROLE

In the U.S., lighting consumes 22% of electricity and represents over \$40 billion a year in energy costs. Using advanced technology, Hubbell Control Solutions' Occupancy Sensors save energy and provide sustainability by automatically and effectively turning lights on when a room is occupied and off when a room is vacant. In a typical office building where lighting accounts for 35 to 45% of energy use, HCS Occupancy Sensors reduce wasted lighting by 13 to 90% for a significant return on investment (ROI).

Broad Sensor Product Range

HCS offers the broadest range of occupancy and vacancy sensors on the market that meet the latest codes and standards, including ASHRAE/IESNA 90.1 and CEC's Title 24. HCS Occupancy Sensors can also provide LEED® points in categories like Sustainable Sites, Energy and Atmosphere, Indoor Environmental Quality and Innovative Design Process.



HUBBELL CONTROL SOLUTIONS

HUBBELLCONTROL SOLUTIONS

5







CODE COMPLIANCE AND ENERGY SAVINGS WITH STANDALONE **SENSOR SOLUTIONS**

While commercial lighting energy consumption continues to decline as a result of increased LED lighting efficacy and more stringent energy codes, there are still opportunities to maximize energy savings and meet or exceed today's energy code requirements through the deployment of LED luminaries controlled with occupancy/vacancy and daylight sensors.



High-End Trim - An artificial maximum light output set below actual maximum light output for each space



Local Control - Manual lighting controls that control all the lights in that space and requires human intervention

Multilevel control - Providing additional light levels in a space beyond Full ON and



Continuous Daylighting - Automatically turns lights down to a reduced level or off based on the amount of daylight present in a space

Daylight OFF - Automatically turns the lights off based on the amount of daylight



Egress Lighting - The code establishes minimum criteria for the design of egress facilities so as to allow prompt escape of occupants from buildings, or where desirable, into safe areas withing buildings.



Full OFF - Automatically turns the lights off within a set period of time after all occupants leave the space

Partial ON - Automatically turns lights on to a reduced level between full on and full off when occupants enter the space

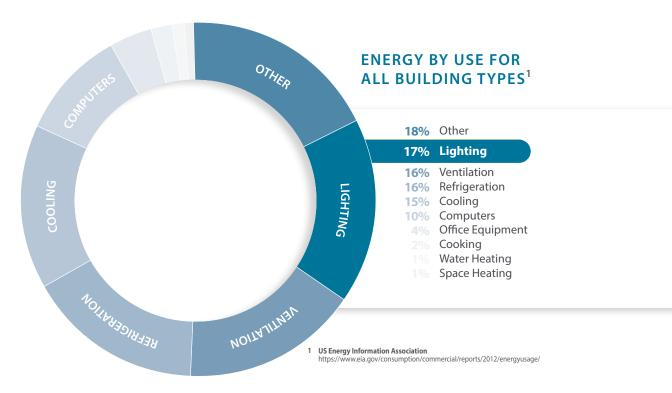
Partial OFF - Automatically turns lights down to a reduced level between full on and full off after all occupants leave the space

ENERGY CODES

			OCCOTANCE SENSON SOCIETIONS			
CODE COMPLIANCE AT EVERY LEVEL OF SCALABILITY	IECC 2015	ASHRAE 90.1 2016	Title 24 Part 6 2016	Wallswitch	Ceiling/Wall Mount	Area/Site
INDOOR						
High-End Tuning				*	×	*
Local Control	C405.2.2.3	9.4.1.1 (a)	130.1 (a)	~	**	×
Multilevel Control	C405.2.2.2	9.4.1.1 (b)	130.1 (b)	*	×	*
Occupancy Sensor Full OFF	C405.2.1.1	9.4.1.1 (h)	130.1 (c) 6	*	~	*
Occupancy Senor Partial ON	C405.2.1.1	9.4.1.1 (c)	130.1 (c) 5	*	×	*
Occupancy Sensor Partial OFF	C405.2.1.2	9.4.1.1 (g)	130.1 (c) 6	×	×	*
Continuous Daylighting	C405.2.3	9.4.1.1 (e)	130.1 (d)	*	~	*
OUTDOOR						
Setback	C405.2.5(3)	9.4.1.1 (d)	C405.2.2.3			~
Daylight OFF	C405.2.5(1)	9.4.1.1 (a)	C405.2.2.3			~

^{*} Requires dimming sensor

^{**} Requires Power Pack with manual ON control



HUBBELL CONTROL SOLUTIONS HUBBELLCONTROLSOLUTIONS.COM 7



Applications



Large Private Offices



Classrooms





Conference Rooms



Large Bathrooms



OMNI® Ceiling Mount Occupancy/Vacancy Sensors





Available color options



Technology









Certifications

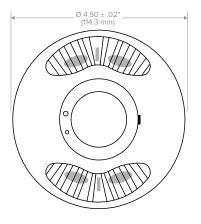


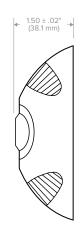


Features

- Ultrasonic (US) and Passive Infrared (PIR) technologies for unequaled
- Smart IntelliDAPT® technology eliminates false triggers
- 500-2,000 square-foot coverage area per sensor (depending on model)
- Optional relay and photocell control
- Five year warranty

Dimensions





Accessories





Occupancy Sensor Accessories

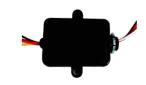
Universal Voltage Power Packs





Controlled Receptacle

MP347A Power Pack





MPSHD Pack

Heavy Duty Universal Voltage Power Packs



Ordering Information

OMNI DT





RELAY/PHOTOCELL OPTION

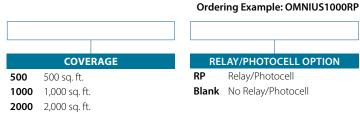
Ordering Example: OMNIDT500

Relay/Photocell Blank No Relay/Photocell **2000** 2,000 sq. ft.

OMNI US

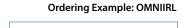






OMNI PIR

OMNI			IR		
	МО	DEL		TECHN	OLOGY
OMNI	OMNI Ser	nsor	IR	Passive Infra	red





HUBBELL CONTROL SOLUTIONS HUBBELLCONTROLSOLUTIONS.COM 11

Applications



Librarie



Cafeterias



Warehouses



Conference Rooms




Utility Closets/Storage Areas



LIGHTOWL

LightOWL® Ceiling Mount Occupancy/Vacancy Sensors



Available color options







Light Almond



Certifications

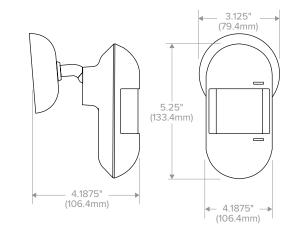




Features

- Ultrasonic (US) and Passive Infrared (PIR) technologies for unequaled motion detection
- Smart IntelliDAPT Technology eliminates false trigger
- Coverage: 1,600 square feet or 120 linear feet (depending on model)
- Optional relay and photocell control
- Five year warranty

Dimensions



Accessories






Occupancy Sensor Accessories

Universal Voltage Power Packs







Controlled Receptacle

MP347A Power Pack






MPSHD Pack


Heavy Duty Universal Voltage Power Packs



Ordering Information

LightOWL DT








No Relay/Photocell

Outdoor Version

Blank

LWO

LightOWL IR



	TECHNOLOGY
IRWV IRHB	Passive Infrared Wide View Passive Infrared High Bay

RELAY/PHOTOCELL OPTION		
Relay/Photoc	ell	

Ordering Example: LOIRWVRP

Ordering Example: LODT

LightOWL IRLWO

	LO			
	MODEL			
LO	LightOWL Sensor			

TECHNOLOGY Passive Infrared, Wide View Lens with Form C Contacts and Photocell



HUBBELL CONTROL SOLUTIONS HUBBELLCONTROLSOLUTIONS.COM 15

LIGHTHAWK Maximize energy-savings while reducing maintenance costs by replacing standard switches with LightHAWK® Wall Mount Occupancy/Vacancy Sensors. LightHAWK sensors combine state-of-the-art technology to provide precise control of lighting loads within small to medium sized areas. With the saving sensors are designed to control a broad range of lighting fixtures and ensure that lights will turn OFF automatically when motion is no longer detected. All LightHAWK sensors are designed to The LightHAWK Wall Switch Sensors feature superior motion detection utilizing passive infrared (PIR) and ultrasonic (US) sensing technologies. In addition to the standard ON/OFF versions, the LightHAWK sensors are available in dimming versions for additional energy savings with the convenience of 0-10V dimming. The dimming LightHAWK sensors can be set to come on at a predetermined level when occupied or to activate to the last-used dimming level, and allows continuous dimming using raise/lower buttons. LightHAWK Sensors utilize smart IntelliDAPT® Technology to analyze the controlled area and make digital adjustments to both sensitivity and timing settings for optimal performance, energy savings,

Applications



Small to Medium Offices



Utility Closets/Storage Areas



Small Conference Rooms



Break Rooms



Small to Medium Restrooms

LIGHTHAWK

LightHAWK® Wall Switch Occupancy/Vacancy Sensors





Available color options













Wiring Type



Single-Pole

Technology







Certifications

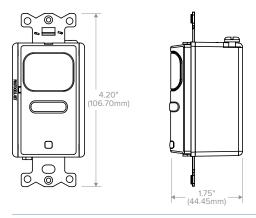




Features

- Ultrasonic (US) and Passive Infrared (PIR) technologies for exceptional motion detection
- Manual-ON (Vacancy Sensor) or Automatic-ON (Occupancy Sensor) operation
- Patented IntelliDAPT Technology maximizes energy savings
- 0-10V dimming versions available
- Built-in photo sensor for automatic daylight harvesting
- 400 1,000 square-foot coverage area depending on model
- Fits standard decorator wall plate
- Single or dual circuit control
- Five year warranty

Dimensions



Accessories





Occupancy Sensor Accessories

Universal Voltage Power Packs





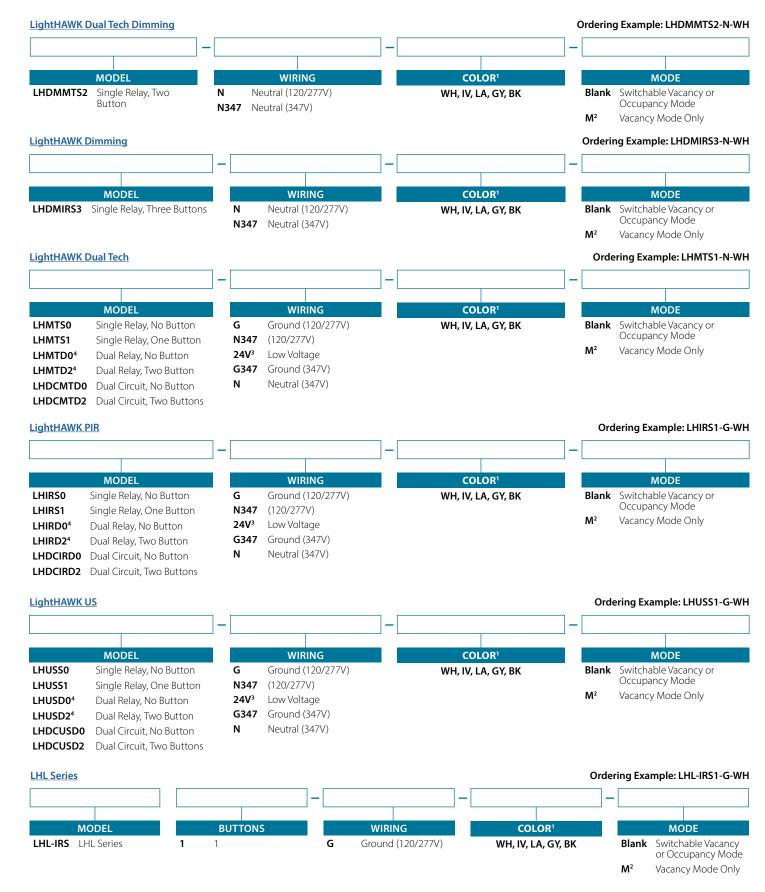
MPSHD Pack

MP347A Power Pack



Heavy Duty Universal Voltage Power Packs

Ordering Information



- 1 WH White, IV Ivory, LA Light Almond, GY Gray, BK Black
- 2 Not available with No Button models
- 3 Requires UVPP or MP-series power pack, not included
- 4 Only available in 24V; Use LHDC for other voltages

HUBBELL CONTROL SOLUTIONS 19

Applications



Parking Garages



Area/Site Lighting



Cold Storage



Manufacturing



Warehouses



WASP Occupancy Sensors







Available color options









Wiring Type



Single-Pole

Technology







Certifications



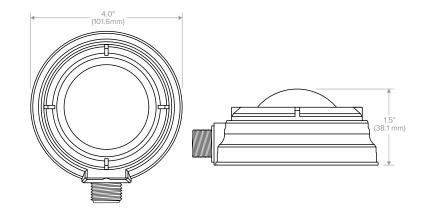




Features

- Passive Infrared (PIR) technology for superior motion detection
- Built-in photo sensor for automatic daylight harvesting
- Versatile lens options for broad coverage areas depending on model
- Weatherproof design is ideal for cold, humid, wet or dusty environments
- Works for indoor or outdoor applications
- Five year warranty

Dimensions



Accessories





Occupancy Sensor Accessories

Universal Voltage Power Packs





WASP Sensor Lens

MP347A Power Pack





MPSHD Pack


Heavy Duty Universal Voltage Power Packs

Ordering Information

Bluetooth WASP

Dimming WASP

WASP



WSPD

MODEL

WSP

MODE

WSP

0-10V Dimming

WASP Sensor

LWOB Low-Temp/Water Tight/ Indoor/Outdoor with Bluetooth

ENVIRONMENT

Standard Version

Low-Temp/Water Tight/ Indoor/Outdoor

ENVIRONMENT Standard Bluetooth® Version

MOUNTING **EM** End Mount **SM** Surface Mount

BRUIL BRUIL





Ordering Example: WSPDLWOEMUNV-BK

Ordering Example: WSPDBEMUNV, WSPDLWOBEMUNV-GY

MOUNTING **EM** End Mount





Ordering Example: WSPEMUNV



LWO

NVIRO	NMENT
Standa	rd Version
	mp/Water Tight/
Indoor/	'Outdoor



SM Surface Mount

INPUT VOLTAGE				
24V	24VDC (Low Voltage)			
UNV	120/277/347VAC			
UNV2R	120/277/347VAC (2 Outputs)			
208	208/240VAC			
400	400V/AC			

COLOR Blank White BK Black GΥ Gray

*Made-to-Order, call factory for lead-times

HUBBELL CONTROL SOLUTIONS HUBBELLCONTROLSOLUTIONS.COM 23

PATENTED INTELLIDAPT® SELF ADAPTING TECHNOLOGY

IntelliDAPT Technology is a Hubbell Control Solutions' patented innovation that delivers benefits to both building owners and occupants. The building owner achieves reduced energy costs, fewer adjustments and less maintenance while the building occupant experiences fewer false ON and OFFs and disturbances.

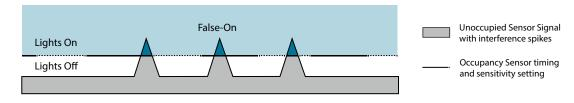
IntelliDAPT Technology occupancy sensors use microprocessors that make all the decisions for setting adjustments. Internal software constantly monitors the controlled area and automatically adjusts the sensitivity and timer based on environmental history. This means that instead of manually adjusting the sensor for seasonal changes, modified airflow, furniture layout or occupancy pattern changes, the sensor automatically adjusts itself. These automatic adjustments eliminate the need for multiple manual adjustments by maintenance personnel or outside contractors. HCS offers IntelliDAPT Technology throughout its product offering—wall switches, ceiling and wall mount sensors—in conjunction with dual technology, ultrasonic and passive infrared products.



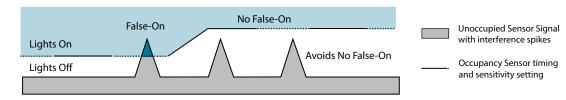
Benefits:

- Adapts to space and needs
 - Seasons
 - Airflow
 - Occupancy Patterns
- "Install-and-forget" operation
- Reduces false ON and OFFs

OCCUPANCY SENSOR WITHOUT SMART SENSING TECHNOLOGY



OCCUPANCY SENSOR WITH SMART SENSING TECHNOLOGY








SELECT THE RIGHT TECHNOLOGY FOR THE PROPER APPLICATION

Hubbell Control Solutions' occupancy/vacancy sensors utilize passive infrared, ultrasonic and dual-technology for superior motion detection and cost-effective operations.



Passive Infrared (PIR)

Passive Infrared (PIR) technology senses occupancy by detecting the movement of heat emitted from the human body against the background space. Unlike Ultrasonic technology, PIR sensors require an unobstructed line-of-sight for detection. These sensors use a segmented lens which divides the coverage area into zones. Movement between zones is then interpreted as occupancy. PIR sensors are ideal for detecting major motion (ex. walking), and they work best in small, enclosed spaces with high levels of occupant movement.

Benefits:

- · Long range detection
- Reliable triggering
- Cost efficient



Ultrasonic (US)

Ultrasonic (US) technology senses occupancy by bouncing ultrasonic waves (32 kHz or 45 kHz) off of objects and detecting a frequency shift between the emitted and reflected waves. Movement by a person or object within a space causes a shift in frequency, which the sensor interprets as occupancy. While US occupancy sensors have a limited range, they are excellent at detecting even minor motion such as typing and filing, and they do not require an unobstructed line-of-sight. This makes US technology sensors ideal for an application like an office with cubicles or a restroom with stalls.

Benefits:

- Detect small motion
- Sees around obstructions



Dual Technology

Dual Technology occupancy sensors combine both Passive Infrared (PIR) and Ultrasonic (US) technologies for maximum reliability. Because US and PIR need to both detect occupancy to turn lighting on, Dual Technology sensors minimize the risk of lights coming on when the space is unoccupied—false triggering. Continued detection by only one technology then keeps lighting on as necessary. Dual technology sensors offer the best performance for most applications.

Benefits:

- Minimizes false triggering
- · Consistent, reliable operation
- Virtually eliminates false offs





OFFICE SOLUTIONS

Eliminate Energy Waste And Improve The Bottom Line

Companies have always had to make tough decisions regarding resource allocation. In the past, energy consumption was often treated as a fixed overhead cost. With new regulations and the need for sustainable building design, this no longer holds true. Lighting is responsible for much of an office's electricity use, and occupancy sensors can provide significant energy savings by providing light only where and when it's needed.

Enhance Reputation And Improve The Bottom Line

Companies with LEED-certified facilities have a higher standing within their communities and among industry peers. LEED-certified work environments also result in higher levels of employee satisfaction and retention due to healthier, brighter working conditions. HCS's sensors can help gain LEED points and illustrate a company's commitment to protecting the environment.

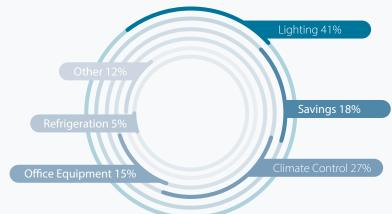
Energy Saving Locations:

- Closets
- Restrooms
- Break Rooms
- Conference Rooms

- Private Offices
- Open Offices
- Hallways

- Administration
- Stairways
- Exteriors

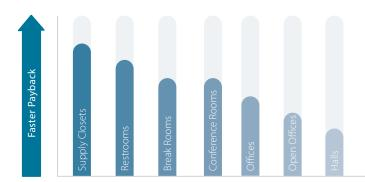
TYPICAL OFFICE ELECTRICITY USAGE AND SAVINGS*



Lighting Uses 41% of Total Electricity

★ Pro Tips: Sensors with photocells provide additional savings in areas with natural light by turning off whenever possible.

APPLICATION ROI INDEX



Based on average occupancy and installation complexity

Success Factors:

- Reduce installation and maintenance labor by eliminating manual adjustments with adaptive sensors
- Maximize savings with HCS daylight harvesting products which precisely control lighting in response to available natural light
- Open office spaces provide many placement and product selection challenges.
- Contact your local HCS sensor professional for layout and product assistance

Actual results may vary.

^{*} Energy Information Administration: 2019 Commercial Buildings Energy Consumption Survey

^{**} Based on 40% lighting savings from sensors.



EDUCATION SOLUTIONS

Electricity Doesn't Educate - Teachers Do

Electricity bills are second only to payroll in today's restricted school budgets. Most of the electricity goes to keeping the lights on, even when they are not needed. Systematically turning lights off whenever possible significantly reduces a school's utility bill.

Regain Budget Control With HCS

HCS sensors provide a simple, automated and transparent system to make sure that lighting energy is used as needed. This protects school budgets from rate fluctuations, allowing educational institutions to more freely invest in teachers, programs and supplies that directly affect the quality of education.

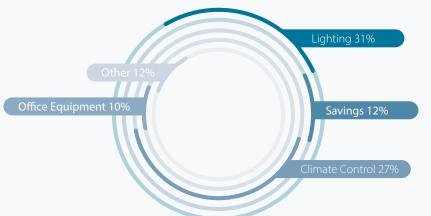
Energy Saving Locations:

- Stairways
- Storage Rooms
- Restrooms
- Cafeterias
- Libraries

- Conference Halls
- Administration
- Classrooms
- Media Centers

- Hallways
- Gyms
- Auditoriums
- Exteriors

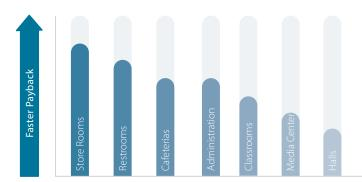
TYPICAL EDUCATION ELECTRICITY USAGE AND SAVINGS*



Lighting Uses 31% of Total Electricity

★ Pro Tips: Dual Technology sensors enhance minor motion detection reducing false situations during periods of reading or testing. Manual ON/OFF sensors provide control for movies and presentations.

APPLICATION ROI INDEX




Based on average occupancy and installation complexity

Success Factors:

- Provide advance lighting control of two zones for projector use with dual circuit switches
- Increase sensor longevity by specifying LHMT or LHIR series switch sensors with vandal resistant hard lenses or ultrasonic
- Simplify retrofits by eliminating the need to run new wires by utilizing line voltage wall switch and ceiling sensors

^{*} Energy Information Administration: 2019 Commercial Buildings Energy Consumption Survey

^{**} Based on 40% lighting savings from sensors. Actual results may vary.



HEALTHCARE SOLUTIONS

Turning Lights Off Should Be The Least Of Worries

Hospitals are a 24/7 operation where decisions and actions regarding the wellness of patients are critical. Consequently, lights are often left on when not needed. There are several areas throughout hospitals that can realize substantial efficiency improvements with little investment like administration offices, storerooms, closets and break rooms. Private practices, medical labs and outpatient care facilities have lower occupancy rates than hospitals and can further benefit from occupancy sensors.

Promote Healthier Environment

Light switches are one of the most commonly touched surfaces, spreading diseases and bacteria. Installing occupancy sensors where appropriate eliminates the need to touch a switch, which can help reduce the spread of pathogens. At the same time, healthcare staff benefit from a simple, user-friendly method of controlling the lights.

Energy Saving Locations:

Store RoomsRestrooms

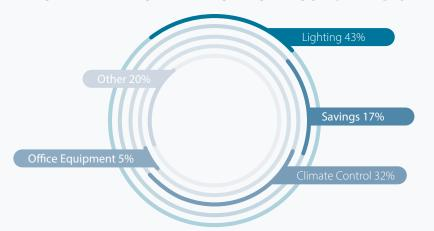
- Labs
- Exam Rooms

Break Rooms

• Administration Offices

- Circulation
- Exteriors

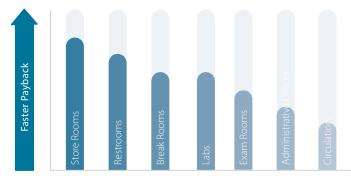
TYPICAL HEALTHCARE ELECTRICITY USAGE AND SAVINGS*



Lighting Uses 43% of Total Electricity

★ Pro Tips: IntelliDAPT® Technology will automatically adjust for changes in shifts, usage, and season eliminating the need for manual adjustments and improving system performance.

APPLICATION ROI INDEX



Based on average occupancy and installation complexity

Success Factors:

- Prevent lights from coming on at night in patient rooms by setting LHMT, LHIR and LHUS series products to manual-ON mode
- Minimize privacy curtains and carts from preventing sensor activation by utilizing Dual Technology or Ultrasonic sensors
- Healthcare facilities have many special requirements and unique environments.
- Contact your local HCS sensor professional for layout and product selection assistance

Actual results may vary.

^{*} Energy Information Administration: 2019 Commercial Buildings Energy Consumption Survey

^{**} Based on 40% lighting savings from sensors.



RETAIL SOLUTIONS

Illuminate Sales Potential And Increase Profits

Retail establishments use a significant amount of electricity for lighting—both for overhead and display. After all, customers need to clearly see what they're buying. However, there are numerous areas in stores that don't require light all day like stock rooms, restrooms, and fitting rooms. Occupancy sensors in these areas can lower a store's electricity bill and increase profit.

The Upgrade That Pays Back

HCS sensors provide an automated system that makes sure lights are turned on when needed and off when they're not. Employees can carry goods in and out of stock rooms without worrying about lights and patrons can enter instantly illuminated fitting rooms. Occupancy sensors also show customers that a retail establishment is committed to minimizing energy waste while saving money every day.

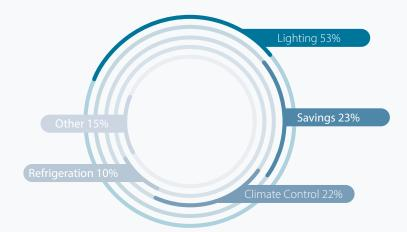
Energy Saving Locations:

- Stock Rooms
- Restrooms
- Changing Rooms

- Break Rooms
- Offices
- Hallways

- Show Floor
- Exteriors

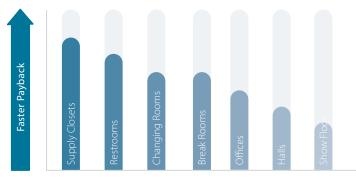
TYPICAL RETAIL ELECTRICITY USAGE AND SAVINGS*



Lighting Uses 53% of Total Electricity

★ Pro Tips: Passive infrared is perfect for changing rooms, and break areas where ROI outweighs performance requirements.

APPLICATION ROI INDEX



Based on average occupancy and installation complexity

Success Factors:

- Minimize cost and maximize savings in changing rooms with PIR sensors and short off delays
- Reduce the chance for sensors damage by specifying LHMT or LHIR wall switch sensors with vandal resistant hard lenses
- Contact your local HCS sensor professional for assistance with high bay storage and show floor solutions

^{*} Energy Information Administration: 2019 Commercial Buildings Energy Consumption Survey

^{**} Based on 40% lighting savings from sensors. Actual results may vary.



HOSPITALITY SOLUTIONS

Turn The Lights Off To Keep The Lights On

Over 50% of a hotel's electricity bill goes to keeping lights on, even when guests are away from their rooms. This results in substantial waste that reduces an establishment's financial efficiency and sustainability. With occupancy sensors, the waste can be eliminated without affecting customer comfort and convenience.

Manual-ON Mode Automates Savings

Hotel guests are on the go and often away from their rooms. As a result room lights are often left on, even in broad daylight. Specifically developed with the hospitality industry in mind, manual-ON mode provides guests with a traditional ON/OFF light control experience but then automatically turns off lights once a room is unoccupied for a period of time. This provides a simple and transparent method to ensuring that lights are off when necessary, significantly increasing a hotel's energy efficiency.

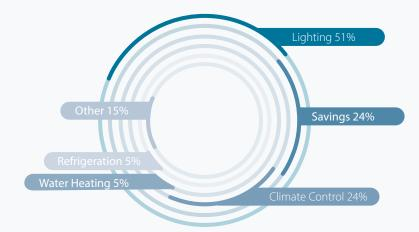
Energy Saving Locations:

- Supply Closets
- Restrooms
- Exercise Rooms

- Break Rooms
- Meeting Rooms Guest Rooms

- Food Service Hallways
- Exteriors

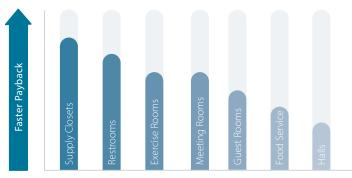
TYPICAL HOSPITALITY ELECTRICITY USAGE AND SAVINGS*



Lighting Uses 51% of Total Electricity

★ Pro Tips: Utilize Manual-ON setting to maximize savings by making sure lights are turned off when rooms are unoccupied while giving patrons a traditional ON/OFF experience.

APPLICATION ROI INDEX




Based on average occupancy and installation complexity

Success Factors:

- Let guests have traditional control by setting sensors to Manual-ON mode on LHIR, LHMT, and LHUS series products
- Utilize free sunlight to light your lobbies and atriums with HCS' atrium daylight harvesting sensor

^{*} Energy Information Administration: 2019 Commercial Buildings Energy Consumption Survey

^{**} Based on 40% lighting savings from sensors. Actual results may vary.



WAREHOUSE SOLUTIONS

Reduce Energy And Operational Costs

Warehouse maintenance accounts for almost 10% of company's revenue, with heating and lighting being the two major energy consumers. Now that the old inefficient lights have been replaced by fluorescent and LEDs, facility managers increase lighting energy savings and install occupancy sensors. Occupancy sensors lower energy costs for warehouse spaces by turning lights on automatically when the motion is detected and then turning off when the area is vacated.

Control And Minimize Maintenance Costs

Significant utility savings are being missed in unoccupied warehouse areas as well as rooms fully lit by natural daylight. HCS's occupancy/vacancy sensors are specifically designed to maximize energy savings by turning lights ON and OFF based on occupancy. The sensors utilize daylight harvesting to provide optimal energy savings during daylight hours. Sensors can be mounted in a variety of ways including wall mount, ceiling mount, corner mount, surface mount or end mount.

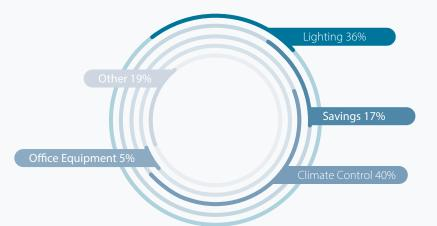
Energy Saving Locations:

- Warehouse
- Distribution Centers
- Closets

- Restrooms
- Store Rooms

- Aisles
- Offices

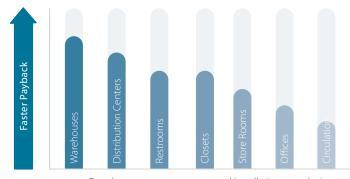
TYPICAL WAREHOUSE ELECTRICITY USAGE AND SAVINGS*



Lighting Uses 36% of Total Electricity

Pro Tips: Smart Cycling[™] feature ensures that the amount of time each lamp is burned is maintained and kept balanced.

APPLICATION ROI INDEX



Based on average occupancy and installation complexity

Success Factors:

- Prevent lights from staying ON in unoccupied warehouse spaces
- Minimize energy usage in rooms illuminated by natural daylight
- Contact your local HCS sensor professional for layout and product selection assistance

Actual results may vary.

^{*} Energy Information Administration: 2019 Commercial Buildings Energy Consumption Survey

^{**} Based on 40% lighting savings from sensors.



OUTDOOR SOLUTIONS

Enhance Safety And Improve Operational Efficiency

Keeping outdoor areas safe is paramount to communities. Well-designed and well-maintained luminaires are costly and important assets for any outdoor or public installation. In the past, expensive labor and equipment were needed to ensure safety, beyond just energy costs. Hubbell Control Solutions' outdoor lighting sensors are the perfect solution for complete, cost-effective and code compliant control of outdoor lighting fixtures.

Take Control Of The Outdoors

Outdoor sensors effectively detect motion, and improve safety and performance over time. From parking lots to area lighting, the proven robustness and reliability of HCS's sensors provide cost-effective and flexible solutions that meet application requirements and energy codes, maximize energy savings and simplify outdoor lighting operations. Our sensors use a simple approach to control outdoor applications using PIR motion sensing, ON/ OFF control, 0-10V dimming and wireless programming via HCS ControlHUBB Bluetooth App.

Energy Saving Locations:

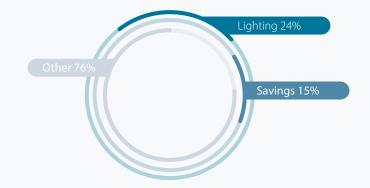
 Parking Lot · Parking Deck • University Campus

· Roadway Lighting

Airports

· Area Lighting

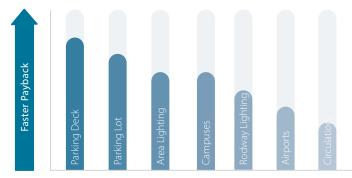
TYPICAL OUTDOOR ELECTRICITY USAGE AND SAVINGS*



Lighting Uses 24% of Total Electricity

★ Pro Tips: Timers, dimmers and motion detection allow you to decide when lighting turns on and off.

APPLICATION ROI INDEX



Based on average occupancy and installation complexity

Success Factors:

- Energy and maintenance savings
- Provide enhanced public safety and security at night
- Contact your local HCS sensor professional for layout and product selection assistance

Actual results may vary.

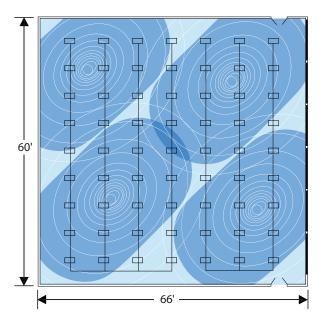
^{*} Energy Information Administration: 2019 Commercial Buildings Energy Consumption Survey

^{**} Based on 40% lighting savings from sensors.

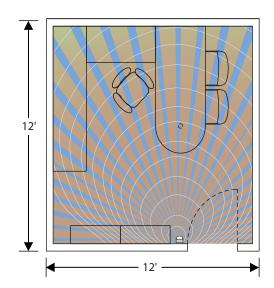


OFFICE DESIGN GUIDE Occupancy Trends Are Changing Due to flexible work hours, telecommuting and adaptable work spaces, modern office spaces experience constantly changing occupancy patterns. These trends have increased the amount of unnecessary illumination in today's offices, which can be minimized through proper utilization of Modern Technology For Modern Offices The ever-changing nature of today's office space poses challenges for traditional occupancy sensors. HCS sensors, equipped with IntelliDAPT® technology, constantly monitor and adjust to changing occupancy patterns, layouts and environmental conditions. HCS sensors take the guesswork out of setup and operation by providing an "install-and-forget" experience.

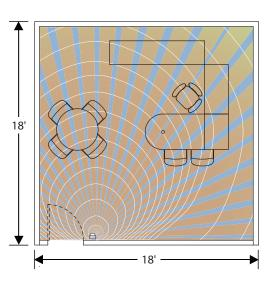
OPEN OFFICE



SMALL OFFICE



LARGE OFFICE



Major Motion: Minor Motion:

■ Ultrasonic ■ Ultrasonic ■ PIR ■ PIR

Technology

IntelliDAPT® Dual Technology (Recommended)

Suggested Installation

Position and angle sensors to maximize minor motion detection over work space concentrations. Make sure sensor is not obscured by an open door.

> ★ Pro Tip: Line voltage ceiling sensors simplify retrofits. Also note door location and swing radius to position wall switch sensors correctly.

Recommended Products:



OMNIUS2000

- Ultrasonic technology
- IntelliDAPT self-adaptive technology
- 2,000 square-foot coverage area



LHMT Series

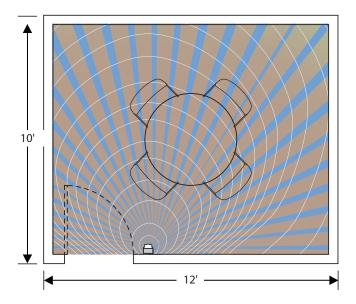
- Digital dual technology: (US) and (PIR) sensors
- IntelliDAPT self-adaptive technology
- 1,000 square-foot, 180° coverage area

CONFERENCE ROOM DESIGN GUIDE Portraying The Right Image The occupancy pattern of conference rooms makes these spaces ideal for HCS occupancy sensors. The use of photocell sensors ensures natural light is utilized when detected. Manual controls avoid lights coming on during audio-visual projection despite movement in the room. Because conference rooms are also often frequented by guests, they portray an image to meeting guests and attendees. No better image could be **Energy Saving Locations:**

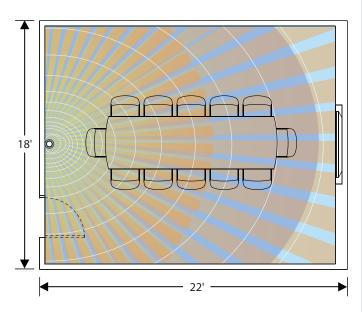
 Large Boardrooms Small Boardrooms

Training Rooms

SMALL CONFERENCE ROOM



LARGE CONFERENCE ROOM



PIR

Major Motion: Minor Motion:

Ultrasonic Ultrasonic

PIR

Technology

IntelliDAPT® Dual Technology (Recommended)

Suggested Installation for Small Conference Room

Make sure sensor is not obscured by presentation equipment like screens or easels

Suggested Installation for Large Conference Room

Dual circuit wall switches can be used to allow accent lighting during presentations if room size allows

> ★ Pro Tips: Line voltage ceiling sensors simplify retrofits. Also note door location and swing radius to position wall switch sensors correctly.

Sensors with photocells provide additional savings in areas with natural light by turning off whenever possible.

Recommended Products:



OMNIDT1000

- Digital dual technology: (US) and (PIR) sensors
- IntelliDAPT self-adaptive technology
- 1,000 square-foot coverage area

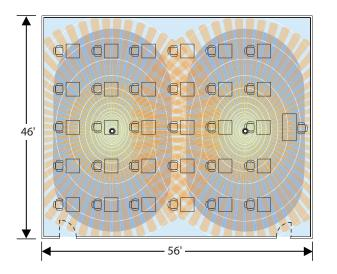


LHMT Series

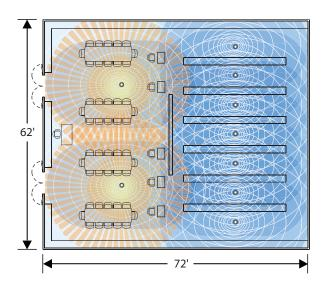
- Digital dual technology: (US) and (PIR) sensors
- IntelliDAPT self-adaptive technology
- 1,000 square-foot, 180° coverage area

CLASSROOM DESIGN GUIDE HCS Sensors - The New Teacher's Pet can be realized by turning off lights when they are not needed. Occupancy sensors provide an inexpensive way to guarantee that energy waste is kept to a minimum. They can further enhance savings by using optional photo sensors that turn off the lights when enough natural light is detected. Design For Change Classrooms are multi-use spaces that accommodate school-day activities and after school programs. Field trips, vacations, events and cancellations all affect occupancy patterns. At the same time, seasonal environmental conditions are always changing. HCS patented IntelliDAPT® Technology automatically adjusts to these changes to minimize inadvertent activation and maximize savings. HCS provides one of the most complete sensor lines for effectively managing project cost and performance in educational institutions.

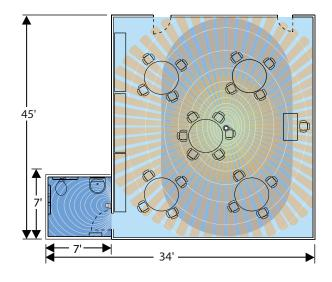
LARGE CLASSROOM



LIBRARY



LOWER GRADE ELEMENTARY CLASS



Major Motion: Minor Motion:

Ultrasonic ■ Ultrasonic PIR

PIR

Technology for Large Classroom

IntelliDAPT® Dual Technology (Recommended)

Suggested Installation for Large Classroom

Provide teacher with manual override switches to turn off lights during A/V presentations

Technology for Library and Elementary Class

IntelliDAPT Dual Technology

(Recommended for sitting areas and classroom)

IntelliDAPT Ultrasonic Technology

(Recommended for browsing area and bathroom)

Suggested Installation for Library

Utilize ultrasonic sensors between book case stacks to eliminate blind spots

Suggested Installation for Elementary Class

Provide teacher with manual override switches to turn off lights for quiet times

Recommended Products:



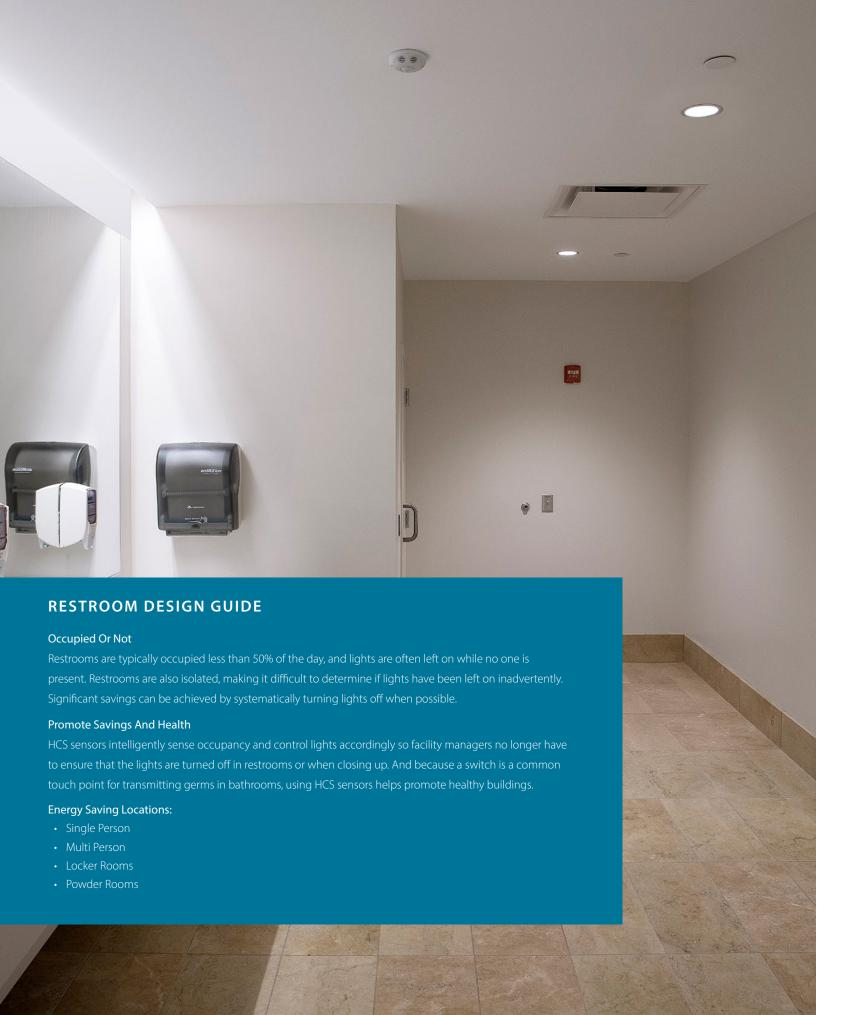
OMNIDT2000 | OMNIUS2000

- Ultrasonic (US) and Passive Infrared (PIR) technologies
- IntelliDAPT self-adaptive technology
- · 2,000 square-foot coverage area

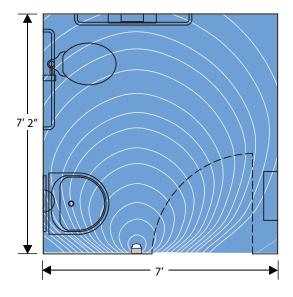


LHUS Series

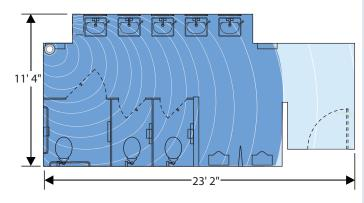
- Ultrasonic technology
- IntelliDAPT self-adaptive technology
- 1,000 square-foot, 180° coverage area



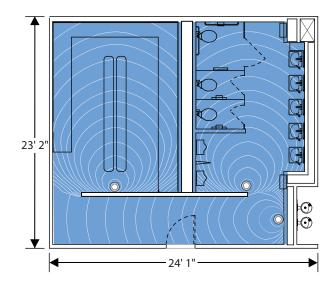
SMALL SINGLE RESTROOM



LARGER RESTROOM



LARGE RESTROOM WITH LOCKER ROOM



Major Motion: Minor Motion:

Ultrasonic

Ultrasonic

Suggested Installation for Small Restroom

Mount switch in location that limits chance for damage

Suggested Installation for Large Restroom

Place sensor closer to stalls to maximize minor motion detection

Suggested Installation for Large Restroom with Locker Room

Multiple sensors provide complete coverage and allow selective lighting based on occupancy

> ★ Pro Tips: Dual circuit sensors can allow for control of lights and exhaust fan simplifying installation*

Recommended Products:



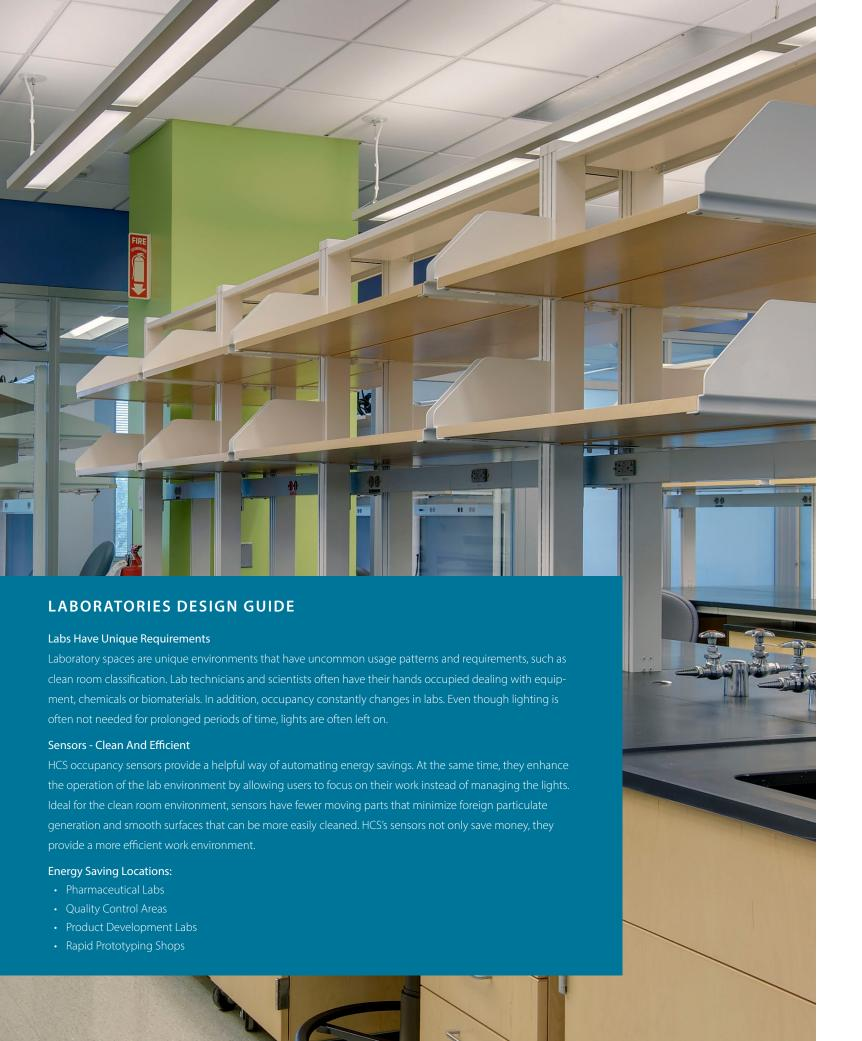
OMNIUS500

- Ultrasonic technology
- IntelliDAPT self-adaptive technology
- 500 square-foot coverage area

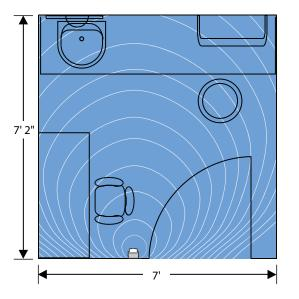


LHUS Series

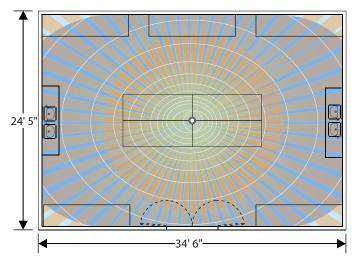
- Ultrasonic technology
- IntelliDAPT self-adaptive technology
- 1,000 square-foot, 180° coverage area



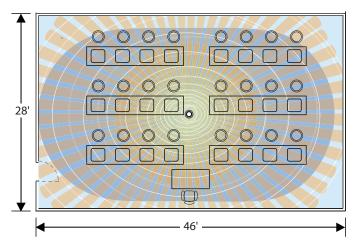
SMALL LABORATORIES



LARGER LABORATORIES



COMPUTER LAB



Major Motion: Minor Motion: Ultrasonic Ultrasonic

PIR

PIR

Suggested Installation for Small Laboratories

Utilize PIR to prevent detection of minor equipment motions

Suggested Installation for Large Laboratories

Determine equipment placement to position sensors accordingly. Multiple sensors may be required if large equipment is present

Suggested Installation for Computer Lab

Centering sensor over the seating area maximizes detection of minor motion like typing

➤ Pro Tip: Use Dual Technology or Ultrasonic in labs with obstructions such as large filing cabinets or air flow hoods

Recommended Products:



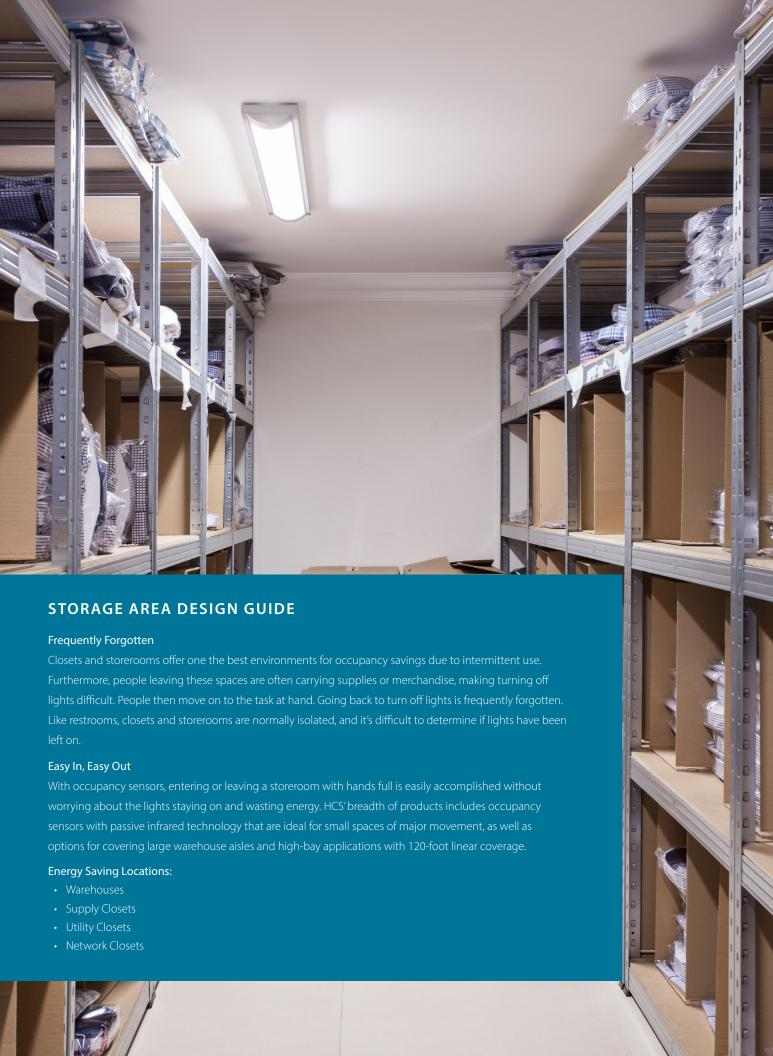
OMNIUS2000 | OMNIDT2000

- Ultrasonic (US) and Passive Infrared (PIR) technologies
- IntelliDAPT self-adaptive technology
- 2,000 square-foot coverage area

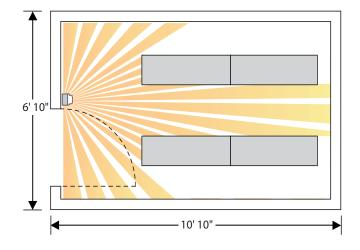


LHUS Series

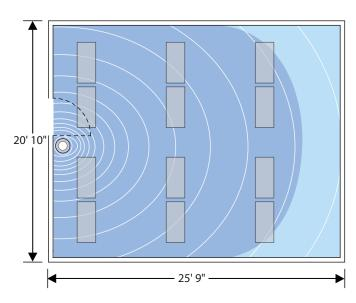
- Ultrasonic technology
- IntelliDAPT self-adaptive technology
- 1,000 square-foot, 180° coverage area



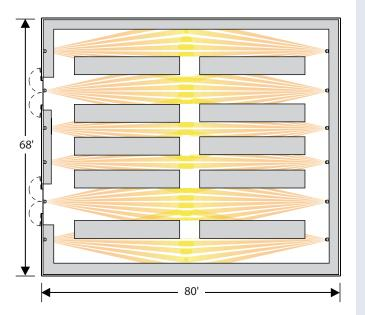
SMALL CLOSET/STOREROOM



LARGER RESTROOM



WAREHOUSE



Major Motion: Minor Motion:

Ultrasonic ■ Ultrasonic ■ PIR ■ PIR

Technology for Small Closet/Storeroom and Warehouse
Passive Infrared IntelliDAPT® Technology (Recommended)

Technology for Large Closet/Storeroom and Warehouse IntelliDAPT Dual Technology (Recommended)

Suggested Installation for Small Closet/Storeroom

Position sensor close to door to make sure lights come on when the door is opened.

Suggested Installation for Large Closet/Storeroom

Use a wall mount sensor if ceiling height is above 12ft

Suggested Installation for Warehouse

Utilize fixture mount high bay sensors in larger areas or where wall sensors are not feasible

★ Pro Tips: Set short delays for small supply closets and store rooms to maximize savings

Recommended Products:



OMNIUS | OMNIUS1000

- Ultrasonic technology
- IntelliDAPT self-adaptive technology
- 1000 square-foot coverage area



WASP

- Digital Passive Infrared (PIR) sensor
- End mount and surface mount versions
- High Mount and Low Mount lenses sold separately



BACKED BY HCS SERVICE AND SUPPORT

Backed by HCS Service and Support

- Valuable online ROI worksheet for calculating energy savings
- Product selection guide for choosing the right HCS Occupancy Sensor and technology
- Online specification assistance through AutoCAD drawings, templates and documentation
- Comprehensive design assistance for deploying occupancy sensors in a variety of applications with guaranteed layouts
- Highly knowledgeable network of specification professionals and trained, dedicated sales staff
- Sustainable: Backed by Hubbell, committed to safeguarding the environment through innovative products and efficient operations

For more information about Hubbell Control Solutions and access to our complete suite of on-line tools, visit our website at

Layout Capabilities and Technical Support

HCS representatives are available to answer all your questions and discuss any project—large or small. Sensor selection and layout services are available. Call 888-698-3242 for more info or chat with us on our website.



COMPREHENSIVE SUPPORT OPTIONS TO MEET PROJECT NEEDS



Phone and Online Support

While it is our goal to provide you with intelligent, simple and scalable control solutions, customer experience level and project complexity may necessitate additional support during the design development, construction and post-occupancy stages of a project.

The Hubbell Control Solutions support team is available for consultation to evaluate multiple control scenarios to identify the ideal lighting control device or system to meet energy code requirement and customer criteria. Additionally, our team of friendly and experienced professionals is enabled to assist on-site personnel, such as installation contractors, third party integrators, certified field technicians and facilities personnel, to quickly resolve issues and provide additional support.



Design Service

Our team of lighting control system design professionals are available to provide sensor layouts, networked system design services and third party integration support for new and retrofit projects. Our goal is to provide you with on-time and accurate delivery of design deliverables optimized for your specific application, compliant with local building codes and project specifications.



On-site Support

Hubbell Control Solutions offers on-site support service to ensure your project goes smoothly. While Hubbell Control Solutions products are designed with simplicity in mind, some projects may benefit from a Field Service Engineer to perform an on-site pre-installation walk-through, after-hours and remote startup assistance, occupant training, sensor tuning, preset programming and other pre/post-occupancy services.



Hubbell Lighting provides a 5-year limited warranty for LED luminaires and Hubbell Control Solutions devices.

Technical Service Center | (800) 888-8006



ALERA LIGHTING

ARCHITECTURAL AREA LIGHTING

BEACON PRODUCTS

COLUMBIA LIGHTING

COMPASS

DUAL-LITE

HEALTHCARE SOLUTIONS

HUBBELL CONTROL SOLUTIONS

HUBBELL INDUSTRIAL LIGHTING

HUBBELL OUTDOOR LIGHTING

KIM LIGHTING

KURT VERSEN

LITECONTROL

PRESCOLITE



701 Millennium Blvd. Greenville, SC 29607 Tel 864.678.1000 www.hubbelllighting.com

HCS18000075 03/2020

 $\label{eq:copyright} @\ 2020\ Hubbell\ Lighting, Inc.\ All\ rights\ reserved.\ Please\ refer\ to\ online\ specifications\ for\ most\ up-to-date\ content\ as\ specifications\ are\ subject\ to\ change\ without\ notice.$