





Lumasquare luminaires provide a seamless blend of performance, visual comfort, controls and accessory options in an elegant/low profile form factor to enhance the environment in which they occupy.

LSQ1



LSQ2

FORM | PERFORMANCE | VISUAL COMFORT NO COMPROMISE

Lumasquare is available in two low profile housing sizes and four lumen outputs for optimized performance and scalability to meet a variety of applications and mounting heights.

A specially designed acrylic lens provides a blended, non-pixilated light for unprecedented visual comfort.

TWO SIZES FOR SCALABILITY AND SEAMLESS RETROFITS







Lumasquare provides a seamless retrofit solution for traditional HID sources up to 250W. In addition, Lumasquare effectively covers unsightly existing HID luminaire installation footprints while saving energy and providing low glare illumination.

BEFORE








2 - For more information: www.hubbelloutdoor.com




SUPERIOR DESIGN





EMERGENCY EGRESS



Battery back up option available on LSQ2 versions.

Delivers life safety code average illuminance of 1.0 fc.

- Intergral to fixture
- Manual test button
- Lithium iron phosphate battery
- Optional heater rated down to -30°C

PHOTOCONTROL WIRELESS+SENSORS



Photocontrol option available for energy-saving dusk-to-dawn operation. Installs in the top conduit hub.




Occupancy sensor provides significant energy savings by lowering light levels or only lighting the application area where and when it's needed.


SIMPLE INSTALLATION



Mount plate to junction box.



Hang fixture on mounting plate with provided integral hook.



Complete wiring connections.



Two mounting screws close and secure fixture to the mounting bracket.

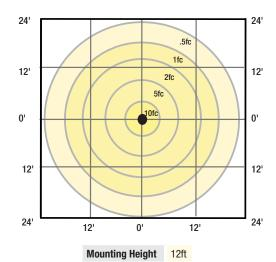
4 - For more information: www.hubbelloutdoor.com



PERFORMANCE

LSQ1



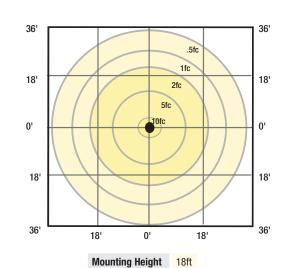


Catalog Number	Equivalency		Distribution	CCT	Voltage	Mounting
	MH	HPS	Distribution	001	Voitage	Height
LSQ1-40-4K	175w	175w	V	4000K	120-277V	8-12ft

Consult ordering info and specification sheet for additional configurations.

LSQ2





Catalog Number	Equivalency		Distribution	007	Vallana	Mounting
	МН	HPS	Distribution	CCT	Voltage	Height
LS02-70-4K	250w	250w	V	4000K	120-277V	18-24ft

Consult ordering info and specification sheet for additional configurations.

FINISH OPTIONS











GT Graphite Textured



ORDERING INFORMATION

_		_		·	-
FAMILY	CCT/CRI	VOLTAGE	COLOR/FINISH	CONTROL OPTIONS	OPTIONS
LSQ1-25 Size 1, 25w / 3,000lm LSQ1-40 Size 1, 40w / 4,500lm LSQ2-55 Size 2, 55w / 7,000lm LSQ2-70 Size 2, 75w / 9,000lm	3K7 3000K, 70CRI 4K7 4000K, 70CRI 5K7 5000K, 70CRI	UNV 120V-277V 120 120V 208 208V 240 240V 277 277V UHV 347/480	DB Dark Bronze Textured BL Black Textured WH White Textured GYS Gray Smooth PS Plat. Silver Smooth GT Graphite Textured CC Custom Color	PCU Button Photocontrol (120-277V) SCO ² Sensor Control (0n/Off) SCP ^{2,5} Sensor Control, Programmable (Dim) SWP ^{1,3} SiteSync, Pre-Commission SWPM ^{1,3} SiteSync, Pre-Commission w/Motion Sensor SWF ^{1,3} SiteSync, Field Commission SWFM ^{1,3} SiteSync, Field Commission w/Motion Sensor SPECIFY MTG HT for SCO/SCP & SWPM 8F Up to 8ft mounting height 20F Up to 20ft mounting height	E1.4 Battery Backup Unit (0°C) EH1.4 Battery Backup Unit (-30°C) F* Fusing (voltage specific) 2DR1 Dual Drivers 2PF1.6 Dual Power Feed SPC Polycarbonate Vandal Shield
Available in SCL2-55 and SCL2-70 only					ACCESSORIES

- Available in SCL2-55 and SCL2-70 only
 Available in 120V-277V only
 Available in 120V-277V or 347V only
 Available in 120V or 277V only

 Must order minimum of one remote control (SCP-REMOTE) to program dimming settings, 0-10V fully adjustable dimming with automatic daylight calibration and different tiem delay settings (120-277V only)
 Comes with Dual Driver (2DR) option

SCP-REMOTE Remote control for SCP option. Order a minimum of one per project to program and control fixtures

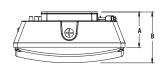
SCP-PC Polybarbonate Vandal Shield

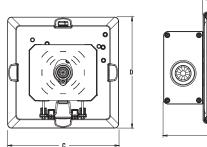
STOCK

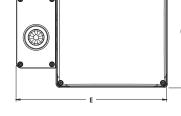
Catalog Number	Description
LSQ1-40-4K-PCU	40 watt, 4600 Lumen, 4000K, 70 CRI, 120-277V, Dark Bronze Textured, Photocell
LSQ1-40-4K-GYS-PCU	40 watt, 4600 Lumen, 4000K, 70 CRI, 120-277V, Gray Smooth, Photocell
LSQ2-70-4K-PCU	75 watt, 9300 Lumen, 4000K, 70 CRI, 120-277V, Dark Bronze Textured, Photocell
LSQ2-70-4K-GYS-PCU	75 watt, 9300 Lumen, 4000K, 70 CRI, 120-277V, Gray Smooth, Photocell

DIMENSIONS

LSQ1

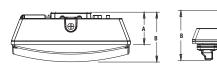


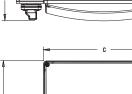


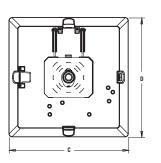


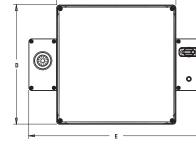
Α	В	C	D	E	Weight
3.0"	4.0"	10.0"	10.0"	13.5"	10 lbs.
76.2 mi	m 101.6 mm	254 mm	254 mm	343 mm	4.5 kg

LSQ2









Α	В	C	D	E	Weight
4.0"	6.0"	14.8"	14.8"	21.9"	15.5 lbs.
101.6 mm	152.4 mm	375 mm	375 mm	556 mm	7.0 kg

LUMASQUARE SERIES – 7 6 - For more information: www.hubbelloutdoor.com



ALERA LIGHTING

ARCHITECTURAL AREA LIGHTING

BEACON PRODUCTS

COLUMBIA LIGHTING

COMPASS

DUAL-LITE

HUBBELL CONTROL SOLUTIONS

HUBBELL INDUSTRIAL LIGHTING

HUBBELL OUTDOOR LIGHTING

KIM LIGHTING

KURT VERSEN

LITECONTROL

PRESCOLITE

WHITEWAY



701 Millennium Blvd. Greenville, SC 29607 Tel 864.678.1000 www.hubbelloutdoor.com

H0L00339 5K November 29, 2017 4:07 PM

Copyright © 2017 Hubbell Outdoor Lighting, a division of Hubbell Lighting, Inc. All rights reserved.

Please refer to online specifications for most up-to-date content as specifications are subject to change without notice.

Due to our continued efforts to improve our products, product specifications are subject to change without notice.