Fiber Splice Closures

FOR DIELECTRIC, ARMORED, AND OPGW CABLES July 2022






TABLE OF CONTENTS

Overview	5
Dielectric Closures	4
Grounded Closures	5
Isolated Ground Closures	6
OPGW Closures	7
Splice Trays	9
Grommets10	0
Closure Mounts	11
Coil Brackets1	2
Downlead Clamps1	3
Notes1	4





Hubbell fiber splice closures are designed by former splice technicians with flexibility and ease of workmanship in mind. All splice closures are sold fully assembled to reduce labor costs, splicing time, and chances of craft error. With over 30 years of splicing product design and manufacturing experience, and proven field performance, Hubbell closures are the ideal choice for your fiber networks.

Key Features

- Shipped Fully Assembled
- For Dielectric, Armored and OPGW Cables
- EPDM rubber compression seal for 570 and 790 Closures
 - Waterproof
 - Peel out concentric rings to quickly and accurately size seal to cable
 - Split to provide access to all ports, without service interruption
- Urethane compression seal with grommets for 350 and 570G closures
- All ports are slotted to eliminate trapped cables allowing easy cable additions and mid sheath splicing
- Multiple drop grommets available for 350, 570, 570G and 790 closures
- Unsurpassed buffer tube storage capacity
- Convenient carrying/lifting handle for 570, 570G and 790 and lifting eye for 350
- IG closures facilitate toning of individual cables without needing to re-enter the closure

Four end plate options

- Dielectric
- Grounded
- Isolated ground
- OPGW (570 and 790 only)

Model	Splice C	Capacity	Dome Di	Cable Douts	
	Single	Ribbon	Opening	Length	Cable Ports
350	96	288	4.5" X 5.8"	21"	4
570 & 570G	432	1152	5.5" X 8"	24"	6
790	648	1728	7.5" X 10"	26"	8

HPS has a policy of continuous product improvement. For current product design specifications and terms and conditions, please visit hubbellpowersystems.com.



Dielectric Closures

Key Features

- Shipped Fully Assembled
- Peel-out, EPDM rubber compression seal for PSCA570S and PSCA790SEB closures
- Urethane compression seal with grommets for PSCA350S and PSCA570SG closures
- All ports slotted to eliminate trapped cables
- Unsurpassed buffer tube storage capacity

Dielectric Closure Models

- **PSCA350S** is factory equipped for butt splice applications in a compact size
- PSCA570S is factory equipped to support 2 backbone and 2 lateral cables in a mid-size dome
- PSCA570SG is factory equipped for butt splice applications in a mid-size dome
- PSCA790SEB is factory equipped to support 2 backbone and 2 lateral cables in a large dome
- Cable Build Out kits available for additional port capacity



PSCA570S

Ordering Information

Catalog	Tray Width	Splice Capacity (Available/ (Single/ Factory Scale)	Seal Type	Dimensions L x W x H	Weight			
Number	Compatibility	(Single/ Ribbon)	Factory Equipped)	IN (MM)		LBS (KG)		
PSCA350S	STANDARD	96 / 288	4/2	0.250-0.625	(6.35-15.88)	Grommet	21.608 x 8.575 x 5.963 (548.8 x 217.8 x 151.5)	6.730 (3.05)
PSCA570S	STANDARD / WIDE*	432 / 1152	6 / 4	0.375-0.875 (9.53-22.23)	0.375-0.750 (9.53-19.05)	Peel-out	24.550 x 10.726 x 7.160	12.000 (5.44)
PSCA570SG	STANDARD / WIDE*	432 / 1152	6/2	0.375-0.750 (9.53-19.05)	0.375-0.625 (9.53-15.88)	Grommet	(622.3 x 272.4 x 182.9)	11.770 (5.34)
PSCA790SEB	STANDARD / WIDE*	648 / 1728	8/4	0.375-1.250 (9.53-31.75)	0.375-0.875 (9.53-22.23)	Peel-out	26.542 x 12.716 x 9.300 (674.2 x 323.0 x 236.2)	17.280 (7.84)

^{* 570} and 790 series closures incorporate an adjustable tray holder that accepts both standard and wide splice trays.

PSCA Closure Accessories

PSC350ADCBO 350 Closure Cable Build Out kit for 2 additional dielectric cables PSC570ADCBO 570 Closure Cable Build Out kit for 2 additional dielectric cables

PSC570GADCBO 570G Closure Cable Build Out kit for 2 additional dielectric cables (Backbone Ports)

PSC570GADCBOLP 570G Closure Cable Build Out kit for 2 additional dielectric cables (Lateral Ports)

PSC790ADCBO 790 Closure Cable Build Out kit for 4 additional dielectric cables

PSC4040463P 350 Closure threaded stud bonding point

PSC4040462P 570 and 790 closure threaded stud bonding point



Grounded Closures



PSCG570SG

Key Features

- Shipped Fully Assembled
- Peel-out, EPDM rubber compression seal for PSCG790SEB closures
- Urethane compression seal with grommets for PSCG350S and PSCG570SG closures
- All ports slotted to eliminate trapped cables
- Unsurpassed buffer tube storage capacity
- Dedicated grounding point for each cable port

Grounded Closure Models

- PSCG350S is factory equipped for butt splice applications in a compact size
- **PSCG570SG** is factory equipped for butt splice applications in a mid-size dome
- PSCG790SEB is factory equipped to support 2 backbone and 2 lateral cables in a large dome
- Cable Build Out kits available for additional port capacity

Ordering Information										
Catalog Number	Tray Width Compatibility	Splice Capacity (Single/	Qty of Ports (Available/ Factory	Port Application Range In (MM)		Seal Type	Dimensions L x W x H	Weight LBS (KG)		
		Ribbon)	Equipped)	Backbone	Lateral		IN (MM)			
PSCG350S	STANDARD	96 / 288	4/2	0.250-0.625 (6.35-15.88)		Grommet	22.608 x 8.575 x 5.963 (572.2 x 217.8 x 151.5)	7.190 (3.26)		
PSCG570SG	STANDARD / WIDE*	432 / 1152	6/2	0.375-0.750 (9.53-19.05)	0.375-0.625 (9.53-15.88)	Grommet	25.602 x 10.726 x 7.160 (650.3 x 272.4 x 182.9)	12.23 (5.55)		
PSCG790SEB	STANDARD / WIDE*	648 / 1728	8/4	0.375-1.250 (9.53-31.75)	0.375-0.875 (9.53-22.23)	Peel-out	27.550 x 12.716 x 9.300 (674.2 x 323.0 x 236.2)	18.200 (8.26)		

^{* 570} and 790 series closures incorporate an adjustable tray holder that accepts both standard and wide splice trays.

PSCG Closure Accessories

PSC350ADCBO 350 Closure Cable Build Out kit for 2 additional cables (bonding point not included; if

required, see PSC4040463P below)

PSC570GADCBO 570G Closure Cable Build Out kit for 2 additional dielectric cables (Backbone Ports;

bonding point not included; if required, see PSC4040462P below)

PSC570GADCBOLP 570G Closure Cable Build Out kit for 2 additional dielectric cables (Lateral Ports; bonding

point not included; if required, see PSC4040462P below)

PSC790ADCBO 790 Closure Cable Build Out kit for 4 additional dielectric cables (bonding point not

included; if required, see PSC4040462P below)

PSC4040463P 350 Closure threaded stud bonding point

PSC4040462P 570 and 790 closure threaded stud bonding point



Isolated Ground Closures

Key Features

- Shipped Fully Assembled
- Peel-out, EPDM rubber compression seal for PSCI570S and PSCI790SEB closures
- Urethane compression seal with grommets for PSCI350S and PSCI570SG closures
- All ports slotted to eliminate trapped cables
- Unsurpassed buffer tube storage capacity
- Dedicated isolated ground point for each cable port

Isolated Ground Closure Models

- PSCI350S is factory equipped for butt splice applications in a compact size
- PSCI570S is factory equipped to support 2 backbone and 2 lateral cables in a mid-size dome
- **PSCI570SG** is factory equipped for butt splice applications in a mid-size dome
- PSCI790SEB is factory equipped to support 2 backbone and 2 lateral cables in a large dome
- Cable build out kits available for additional port capacity



PSCI570S

Ordering Information										
Catalog Number	Tray Width Compatibility	Splice Capacity (Single/ Ribbon)	Qty of Ports (Available/ Factory Equipped)		Port Application Range In (MM)		Dimensions L x W x H	Weight LBS (KG)		
				Backbone	Lateral		IN (MM)			
PSCI350S	STANDARD	96 / 288	4/2	0.250-0.625 (6.35-15.88)		Grommet	22.377 x 8.575 x 5.963 (568.4 x 217.8 x 151.5)	7.650 (3.47)		
PSCI570S	STANDARD / WIDE*	432 / 1152	6 / 4	0.375-0.875 (9.53-22.23)	0.375-0.750 (9.53-19.05)	Peel-out	25.570 x 10.726 x 7.160	13.000 (5.90)		
PSCI570SG	STANDARD / WIDE*	432 / 1152	6/2	0.375-0.750 (9.53-19.05)	0.375-0.625 (9.53-15.88)	Grommet	(649.5 x 272.4 x 182.9)	12.270 (5.57)		
PSCI790SEB	STANDARD / WIDE*	648 / 1728	8/4	0.375-1.250 (9.53-31.75)	0.375-0.875 (9.53-22.23)	Peel-out	27.529 x 12.716 x 9.300 (699.2 x 323.0 x 236.2)	19.120 (8.67)		

^{* 570} and 790 series closures incorporate an adjustable tray holder that accepts both standard and wide splice trays.

PSCI Closure Accessories

PSC350IGCBO 350 Closure Cable Build Out kit for 2 additional armored cables w/ grounds PSC570IGCBO 570 Closure Cable Build Out kit for 2 additional armored cables w/ grounds PSC570GIGCBO 570G Closure Cable Build Out kit for 2 additional armored cables w/ grounds (Backbone Ports) PSC570GIGCBOLP 570G Closure Cable Build Out kit for 2 additional armored cables w/ grounds (Lateral Ports)

790 Closure Cable Build Out kit for 4 additional armored cables w/ grounds



PSC790IGCBO

OPGW Closures



PSCO570*S

Key Features

- Shipped Fully Assembled
- Peel-out, EPDM rubber compression seal
- All ports slotted to eliminate trapped cables
- OPGW clamping system has substantial torque resistance and 1000 lbs pull out strength
- Accommodates central core and stainless-steel buffer tubes
- Unsurpassed buffer tube storage capacity

OPGW Closure Models

- PSCO570*S is factory equipped to support 2 backbone OPGW and 2 lateral black jacket cables in a mid-size dome
- PSCO790*SEB is factory equipped to support 2 backbone OPGW and 2 lateral black jacket cables in a large dome
- Cable Build Out Kits available for additional port capacity

*See "OPGW Closure Catalog Number Builder" below to complete catalog number for ordering

Ordering Information											
Catalog Number	Tray Width Com- patibility	Splice Capacity (Single/ Ribbon)	Qty of Ports (Available/ Factory Equipped)	Port Application Range In (MM)			Seal	Dimensions L x W x H	Weight		
				OPGW	Backbone	Lateral	Type	IN (MM)	LBS (KG)		
PSCO570*S	STANDARD / WIDE ^A	432 / 1152	OPGW - 4 / 2 BLACK JACKET - 4 / 2	0.250- 0.688 (6.35- 17.48)	0.375- 0.875 (9.53- 22.23)	0.375- 0.750 (9.53- 19.05)	Peel- out	25.600 x 10.726 x 7.160 (650.2 x 272.4 x 182.9)	13.500 (6.12)		
PSCO790*SEB	STANDARD / WIDE ^A	648 / 1728	OPGW - 4 / 2 BLACK JACKET - 6 / 2	0.375-1.125 (9.53- 28.58)	0.375- 1.250 (9.53- 31.75)	0.375- 0.875 (9.53- 22.23)	Peel- out	27.598 x 12.716 x 9.300 (701.0 x 323.0 x 236.2)	18.590 (8.43)		

⁴ 570 and 790 series closures incorporate an adjustable tray holder that accepts both standard and wide width splice trays.

OPGW Closure Catalog Nu		_
Closure Size	PSCO	_ <u>S</u>
• See chart	······································	
Number of OPGW Ports		
• 2 Ports Standard; 4 Ports Max	imum	
Outside Cable Diameter Decimal inches	i	
Diameter of Al Tube		
 Decimal inches ("000" if: SS T diameter < 0.250"; or, 790 ap 	ubes; 570 application with plication with diameter < 0.375 ")	
Tray Width		i
 570 and 790 series closures a and wide width splice travs 	ccept both standard	

- **Express Bracket**
- 570 Omit
- 790 Standard; add EB



OPGW Closures (Contd.)

PSCO Closure Accessories

PSCO570CBOXXXYYY 570 OPGW Cable Build Out kit including set of OPGW clamps (replace XXX with the

OD of the OPGW cable and YYY with the OD of the central Al tube; for YYY, enter

"000" if: SS Tubes or diameter < 0.250")

PSCO790CBOXXXYYY 790 OPGW Cable Build Out kit including set of OPGW clamps (replace XXX with the

OD of the OPGW cable and YYY with the OD of the central Al tube; for YYY, enter

"000" if: SS Tubes or diameter < 0.375")

PSC570ADCBO 570 Closure Cable Build Out kit for 2 additional dielectric cables

PSC790ADCBO 790 Closure Cable Build Out kit for 4 additional dielectric cables

PSC730PKS4 OPGW Potting kit for up to 4 trays (Includes: two large potting kit molds for cable >

0.750" OD; two small potting kit molds for cable < 0.750" OD; eight 48" nylon tubes;

six 8" poly tubes)

PSC730PKS8 OPGW Potting kit for up to 8 trays (Includes: two large potting kit molds for cable

> 0.750" OD; two small potting kit molds for cable < 0.750" OD; sixteen 48" nylon

tubes; six 8" poly tubes)

PSC570BRC 570 Closure 14ga stainless steel bullet resistant canister

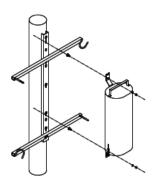
PSC790BRC 790 Closure 14ga stainless steel bullet resistant canister

For BRC: Mounting hardware to attach to coil bracket included; can be tower mounted using PSC730TPMB, sold separately; can be bolted or banded to wooden pole or steel monopole, hardware not included

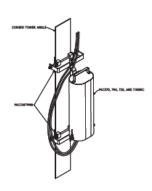


PSC570BRC/PSC790BRC

BRC Mounting Options



Coil Bracket



Tower (using PSC730TPMB)



Splice Trays

Key Features

- Plastic Splice Trays include an ABS plastic tray base with integrated fiber routing and splice chip retention tabs and recessed buffer tube tie-wrap slots
- Metal Splice Trays include a durable formed aluminum tray base



Ordering Information									
				Ti	ay Kit Con	tents			
Catalog Number	Description	Tray Base	Clear	Single Fiber Splice Chips		Mass Fusion Splice Chips		Zip Ties &	
		Dase	LID	6 POS.	12 POS.	6 POS.	12 POS.	Felt	
Plastic Trays									
PSCSTPS24	24 Single-Fiber Splice Capacity, Standard Width	•	•		2			•	
PSCSTPS24T	24 Single-Fiber Splice Capacity, Standard Width Tall	•	•		1 Stkd.*			•	
PSCSTPS48	48 Single-Fiber Splice Capacity, Wide Width	•	•		4			•	
PSCSTPS72	72 Single-Fiber Splice Capacity, Wide Width	•	•		3 Stkd.*			•	
PSCSTPR144	144 Mass Fusion Splice Capacity, Standard Width	•	•				1	•	
PSCSTPR288	288 Mass Fusion Splice Capacity, Wide Width	•	•				2	•	
PSCSTPTT	Transition Tray, Standard Width	•	•						
PSCSTPTTW	Transition Tray, Wide Width	•	•						
Metal Trays									
PSC20512	12 Single-Fiber Splice Capacity, Standard Width	•	•		1				
PSC20524	24 Single-Fiber Splice Capacity, Standard Width	•	•	4					
PSC20536	36 Single-Fiber Splice Capacity, Wide Width	•	Metal		3				
PSC20548	48 Single-Fiber Splice Capacity, Wide Width	•	Metal		4				
PSC20554	54 Single-Fiber Splice Capacity, Wide Width	•	Metal	4	1				
PSC205144	144 Mass Fusion Splice Capacity, Standard Width	•	Metal			2			
PSC205288	288 Mass Fusion Splice Capacity, Wide Width	•	Metal			4			
PSC20514TT	Transition Tray, Standard Width	•	Metal						
PSC205WTT	Transition Tray, Wide Width	•	Metal						

Tray Accessories

PSC10002P50 Heat Shrink Sleeve Single Fusion 2.375" (60 mm) Length (Sold as bag of 50 pieces) PSC10002FP50 Heat Shrink Sleeve Mass Fusion 1.575" (40 mm) Length (Sold as bag of 50 pieces)



^{* 12} position, double-stack splice chip

Grommets

Key Features

- Drop cable grommet kits available for Flat, Round and ROC^TM cable applications including inserts and RTV for simple drop cable installation
- Peel-out grommets (350 series) and replacement grommet kits (350 and 570G series) also available
- Compatible closures indicated in the chart below





Ordering Info	ormation							
		Clo	sure Co	mpatibil	ity	Gromme	t Kit Con	tents
Catalog Number	Description	350	570	570G	790	Grommet	Insert	RTV
Flat Drop						J.		
PSC4040351	4 Port Flat Drop Grommet	•				•	3	•
PSC4040352	3 Port Flat Drop Grommet		•	•	•	•	2	•
PSC4040353	4 Port Flat Drop Grommet		•	•	•	•	3	•
Round Drop								
PSC4040387	9 Port x 0.125" Round Drop Grommet	•				•	8	•
PSC4040388	7 Port x 0.188" Round Drop Grommet	•				•	6	•
PSC4040389	4 Port x 0.250" Round Drop Grommet	•				•	3	•
PSC4040390	3 Port x 0.313" Round Drop Grommet	•				•	2	•
PSC4040391	2 Port x 0.375" Round Drop Grommet	•				•	1	•
PSC4040510	1 port x 0.313" Round Drop Grommet		•	•	•	•		•
PSC4040511	3 Port x 0.313" Round Drop Grommet		•	•	•	•	2	•
PSC4040512	5 Port x 0.313" Round Drop Grommet				•	•	4	•
ROC™ Drop								
PSC4040464	4 Port ROC™ Drop Grommet	•				•	3	•
PSC4040465	3 Port ROC™ Drop Grommet		•	•	•	•	2	•
PSC4040466	4 Port ROC™ Drop Grommet		•	•	•	•	3	•
Peel-Out Grommet								
PSP4040249P	0.250-0.760" Round Peel-out Grommet	•				•		
Replacement Grom	met Kit							
PSE4040300P	350 Closure Grommet Kit (8 pcs; 0.250-0.625")	•				•		
PSE4040323P	570G Closure Backbone Port Grommet Kit (7 pcs; 0.375-0.750")			•		•		
PSE4040328P	570G Closure Lateral Port Grommet Kit (3 pcs; 0.375-0.625")			•		•		



Closure Mounts

Key Features

- Stationary brackets for coil bracket, pole and tower applications
- Aerial brackets for lashed cable and ADSS applications

		Clo	sure C	ompatib	ility	
Catalog Number	Description	350	570	570G	790	Product Image
Stationary brackets	S					
PSC700VCB	Vertical Closure Bracket, Stainless Steel For use in conjunction with coil bracket (mounting hardware included) Can band or bolt to wood poles or steel monopoles (hardware not included)	•	•	•	•	90
PSC4040392	Vertical Closure Standoff Bracket, Aluminum For use in conjunction with coil bracket (mounting hardware included) Can band or bolt to wood poles or steel	•				
PSC4040395	monopoles (hardware not included) Universal design supports various Hubbell and competitor closures		•	•	•	
PSC730TPMB	Tower Post Mounting Bracket For attaching Bullet Resistant Canister or PSC700VCB Vertical Closure Bracket to self-supporting towers (max 8"/200mm angle steel) Sold as a pair		•	•	•	
Aerial brackets						
PSC570AB	Aerial Hanging Bracket, Adjustable For mounting splice closure to horizontal messenger strand 1.250" of height adjustability	•	•	•	•	
UBKTMK	Aerial Hanging Bracket, Non-adjustable For mounting splice closure to horizontal messenger strand Non-adjustable design	•	•	•	•	ركاري
UBK	ADSS Deadend Aerial Hanging Bracket For mounting splice closure to deadend, armor rod, or fiberglass extension arm using universal bands	•	•	•	•	
UBKADSS	ADSS Direct Attach Aerial Hanging Bracket For mounting splice closure directly to the ADSS cable using direct attach banding bracket and peel-away grommet Note: Consult cable manufacturer before using this mounting method	•	•	•	•	
UB1	ADSS Deadend Aerial Hanging Bracket, Messenger Hardware Adaptor • Adapts deadend, armor rod, or fiberglass extension arm for use with standard splice closure manufacturer's messenger mounting hardware	•	•	•	•	800 II




Coil Brackets

Key Features

- Supports splice closure and holds extra lengths of OPGW or ADSS cable
- For use with Hubbell, AFL*, PLP and other fiber splice closures
- Three-piece bolted design requires less storage space and allows small parcel shipment. (PSC730CB3 ships fully assembled)
- Can band or bolt to wood poles or steel monopoles (Hardware not included)

*PSC4040132 w/ standoffs required for some AFL closures



(above) Coil bracket fully assembled (PSC730CB pictured); (left) Coil bracket in shipping configuration for secure storage and simple field installation

Ordering Information

Catalog	Description	Cable Ap	plication	Assembled Dimensions	Weight	
Number	Description	ADSS	OPGW	L x W x H IN (MM)	LBS (KG)	
PSC730CB3	Galvanized Steel Coil Bracket, 150' approx. capacity (2 x 75' cables)	•		33.000 x 26.000 x 8.000 (832.2 x 660.4 x 203.2)	25.500 (11.57)	
PSC730CB	Galvanized Steel Coil Bracket, 300' approx. capacity (2 x 150' cables)	•	•	60.000 x 44.000 x 8.062 (1524.0 x 1117.6 x 204.8)	35.000 (15.88)	
PSC730CB300	Galvanized Steel Coil Bracket, 600' approx. capacity (2 x 300' cables)	•	•	60.000 x 44.000 x 8.750 (1524.0 x 1117.6 x 222.3)	47.100 (21.36)	
PSC730CB1000	Galvanized Steel Coil Bracket, 2000' approx. capacity (2 x 1000' cables)	•	•	60.000 x 58.750 x 9.750 (1524.0 x 1492.3 x 247.7)	50.000 (22.68)	
PSC4040198	Aluminum Coil Bracket, 300' approx. capacity (2 x 150' cables)	•	•	60.000 x 44.000 x 10.438	44.000 (19.96)	
PSC4040132	Aluminum Coil Bracket w/ Standoffs, 300' approx. capacity (2 x 150' cables)	•	•	(1524.0 x 1117.6 x 265.1)	45.000 (20.41)	



Downlead Clamps



Figure 1

Key Features

- Downlead clamp with urethane rubber halves secures cables to structure without damaging fiber
- Clamp bodies designed for curved or flat surface mounting and accept up to 5/8" diameter bolt
- Clamps available for cable diameters from 0.375"(9.5mm) to 1.200" (30.5mm)
- Available as clamp blocks only, clamps blocks with mounting hardware, or mounting hardware sold separately









Figure 2 Figure 3 Figure 4 Figure 5

Ordering Information									
Catalog Number	Cable Application Banks	Car	ton Qty	Attachment Type					
(Clamp Body Only Figure 1)	Cable Application Range In (MM)	Units	Weight LBS (KG)	Decription	Suffix				
PSCDLCU375500	.375500 (9.53-12.70)			Lag Bolt (Figure 2)	L				
PSCDLCU500625	.500625 (12.70-15.88)			Stainless Steel Banding Mount	S				
PSCDLCU625750	.625750 (15.88-19.05)	10	4.375	(Figure 3)	3				
PSCDLCU750875	.750875 (19.05-22.23)	10	(1.98)	Bolt Kit (Figure 4)	В				
PSCDLCU875100	.875-1.000 (22.23-25.40)			Tower Angle Mount (Figure F)	_				
PSCDLCU100120	1.000-1.200 (25.40-30.48)			Tower Angle Mount (Figure 5)	'				

Hardware Kits Sold Separately

PSE4040212P	Lag Screw Kit (L) (Contents: $4" \times 1/2"$ lag screw, round flat washer, and $2" \times 2"$ square washer)
PSE4040213P	Stainless Steel Banding Kit (S) (Contents: banding bracket, $5/8$ -11 x 3-1/2" bolt, 2" x 2" square washer, lockwasher, and hex nut)
PSE4040214P	Tower Mounting Kit (T) (Contents: tower mount, $1/2-13 \times 6$ " bolt, three lockwashers, two 2" x 2" square washers, and two hex nuts)
PSE4040215P	Bolt Kit (B) (Contents: 1/2-13 x 3" bolt, lockwasher, round flat washer, and hex nut)



Notes			



Notes





hubbell.com

©2022 Hubbell Power Systems. All rights reserved.

Hubbell, the Hubbell logo are registered trademarks or trademarks of Hubbell Power Systems.

All other trademarks are the property of their respective owners.

Printed in U.S.A. | LEEDS_CONN_CAT_EN_00105