# **Chicago LED Steel Combo**

# FEATURES

- Chicago Approved combination exit/emergency light
- Includes 2 each 5.3W adjustable white LED lamp-heads
- Housing made of durable 20 gauge steel with glass panels
- Wall, Ceiling or End mount
- Available with 6" tall, 3/4" stroke STAIRS or EXIT red lettered panels in single or double-face
- Chicago compliant 120 minute run-time
- Temperature Range: Standard: 20°C to 50°C
- UL924 Damp Location Listed

**ORDERING INFORMATION** 



1: The CLSC can be ordered fully configured as above, or by stocked model below.

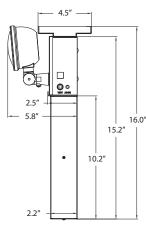
2: Remote Capacity model has 10 watts remote capacity to run CRH (Indoor or Outdoor remote heads for Chicago)

### STOCKED MODEL OPTIONS

CLSCSRW-3	Steel Combination Exit/Unit, No Arrows (CP#-ENA)
CLSCSRW-NP	Steel Combination Exit/Unit, No Panel Included
CLSCSRW-NPRC	Steel Combination Exit/Unit, No Panel Included

## STOCKED PANEL OPTIONS

N





### Notes:

- 1. Order the -NP or -NPRC option for single or double-face and select the required panels separately.
- 2. When ordering double-face with -NP or -NPRC, ensure 2 panels are selected.
- 3. For -NP or -NPRC option in double-face with directional arrow, ensure a left and right arrow is selected.

Example: Order CLSCSRW-NP with CP6-ERA and CP9-ERA to make a double-face with both arrows pointing in one direction.

# DIMENSIONS







CLSCSRW-NP



2 5 8 11 "STAIRS" (no arrows) "STAIRS" (right arrow) "STAIRS" (left arrow)

9

12


18 21 24

"STAIRS" (double arrow)
Double Face Models
"FXIT" (no arrows)

	(IIU allows)
"FXIT"	(right / left arrow)
L/(11	(inglit / ioit arrow)
"FXIT"	(double arrow)
L/111	(double allow)

"STAIRS" (no arrows) "STAIRS" (right / left arrow) "STAIRS" (double arrow) 17 20 23





EXIT SIGNS