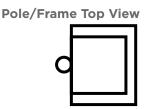
HUBBELL Power Systems

1CD/1CS2 and 1CDT/1CS2T

Turner Transmission Switch C-Frame Mounting Data Sheet



1. Pole Dimensions (FIG. 1)

Fill in the pole dimensions in feet and inches. Reference Fig. 1 for dimensions A, B, and C. Mark if the switch needed is a 1CD/1CS2 or a 1CDT/1CS2T.

Dimensions (ft & in)

A ______B

Switch Type

1CD/1CS2: phase over phase, all 3 frames on same side of pole

1CDT/1CS2T: phase opposite phase, 2 phases on one side and 1 phase on other

2. Pole Shape

Mark the pole shape that matches the switch pole shape.



Multi-Sided



Rectangular



Round

Other (Provide Sketch)

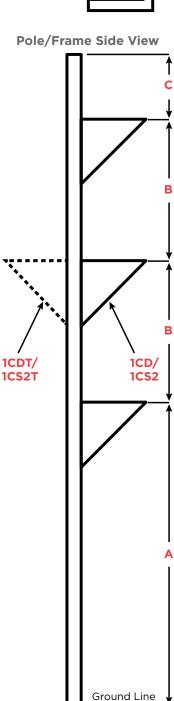


FIG. 1

3. Pole Specifications

Fill in the appropriate pole specifications: top diameter, taper, number of sides (if applicable), and pole material.

Note: For multi-sided steel poles, see details F or G depending on mounting style. For all other pole types, see detail F for thru-bolt mounting.

D	ام	ما	D	im	Δľ	ne i	ior	16	(ft	Q.	in	١
۲	O	е	יט	Ш	ıer	15	IOI	15	uц	Œ	ın	,

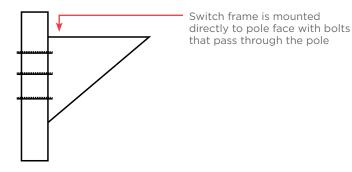
Pole Material

Pole Top Diameter _____ Round Wood Multi-sided Steel Pole

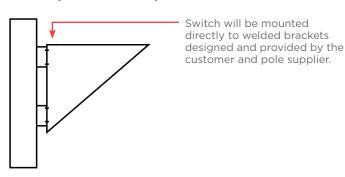
Taper _____ Concrete Thru-Bolt (Detail F)

Number of Sides _____ Laminated Wood Vang Mounted (Detail G)





Detail G (Bracket Mount)



4. Contact Information

Fill in contact information and state if approvals drawings are needed.

*Marking the Approval Drawings box "NO" indicates that no approvals are required. Hubbell will provide record drawings and proceed directly to manufacturing.

Are Approval Drawings Required?			Customer Purchase Order Number			
Contact Name	Yes	No	Customer Line/Job Name			
Email Address			Customer Work Order Number			
Phone Number			Sheet Number	of		

5. Verify Order and Return Sheet

Please ensure that switch type selected on this form (eg. 1CD vs. 1CDT or 1CS2 vs. 1CS2T) matches the catalog ID on order. If a change is needed, contact customer service to revise order.

Provide this sheet along with Purchase Order for more effective order processing.

