




# HUBBELL SystemOne

Recessed Floor Boxes









from the Leader in Delivery Systems







# **What Are Delivery Systems?**

Hubbell Delivery Systems are a family of products that work together to provide commercial buildings with access to power, data, and AV. From floor boxes to ceiling enclosures – and everything in between – Hubbell can deliver power, data, and AV to wherever it's needed. The Delivery Systems line keeps schools, hotels, hospitals, retail facilities, and office buildings all reliably, conveniently, and safely connected. No matter the project, Hubbell Delivery Systems has a flexible, easy-to-access, aesthetically pleasing solution.

# Hubbell SystemOne One Look for Any Capacity

SystemOne – part of Hubbell's Delivery Systems line – was born from a desire to create a common look for fire-rated poke-throughs and floor boxes. This innovative system allows you to create custom solutions for multi-service applications that require both flush in-floor boxes and fire-rated poke-throughs.

Regardless of capacity or installation, this simple concept allows engineers, architects, and contractors to select just one product line that will provide a uniform look throughout an entire building – whether the power, data, and AV are being delivered in the floor or through the floor.

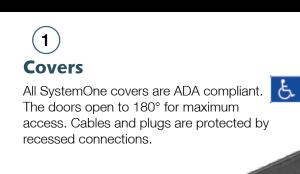
Hubbell's first SystemOne devices included a 4-inch flush fire-rated poke-through and floor boxes that shared a common cover assembly. With the introduction of 4, 6 and 8-inch recessed fire-rated poke-throughs, commercial buildings were provided with even more capacity options without having to sacrifice matching high-end finishes.

The most recent addition to SystemOne is a full line of recessed floor boxes for concrete and raised access floor applications. These recessed floor boxes guarantee a similar look for all capacities and installations. They offer a traditional rectangular cover and installation, as well as the option to use high-end round covers to match the recessed poke-through line.



# **Hubbell SystemOne Recessed Floor Boxes**







Hubbell SystemOne Recessed Floor Box line offers a common look regardless of capacity or installation. This simple concept ensures a consistent look throughout a building with rectangular or round covers. Round covers lend themselves to multi-story buildings, also using Fire-Rated Poke-Through devices.









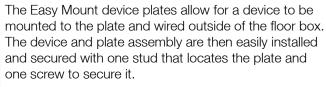
# 2

### 1 Screw 3 Fasteners

Pre-wired duplex or Style Line® receptacles with 8 in. stranded leads are installed into plates to allow for even more labor savings.



# **Easy Mount Device Plates**



This patent pending device fastening method maximizes efficiency while reducing install time and comes standard with all device plates for 2, 4 and 6-Gang boxes.





# **Hubbell SystemOne Recessed Floor Boxes for**

#### **Table of Contents**

# Floor Boxes for Concrete Floors

Features	4-5
2-Gang	6-9
4-Gang	10-13
6-Gang	14-17
10-Gang	18-21

### Floor Boxes for Raised Access and Wood Floors

Features22-23
<b>2-Gang</b> 24-25
4-Gang26-27
4-Gang Round28-29
<b>10-Gang</b> 30-31

# **Selecting a Concrete Floor Box**

To assist with the floor box selection process, please have the following information available:

Electrical requirements:	Application:	Cover style:
Power (each electrical device requires one gang) Data/AV (consult manufacturers' specification for size/volume requirements), number required. Add up total number to determine needed capacity. If necessary capacity is not shown round up to next size. Example: 9-Gang rounds up to a 10-Gang floor box	On-grade (OG) Above-grade (AG) Minimum concrete pour depth	Round Rectangular

Once this information is gathered start on the capacity column:

- Capacity: Select necessary box.
- 2 Application: Select the concrete pour depth and on-grade or above-grade application.
- © Cover style: Select round or rectangular cover.
- Output Description of all three categories and move to right to select correct catalog number.

1				Α	pplica	tion -	Minir	num F	our E	Depth	2			
		2 ½	ź in.	3	in.	3 ½	4 in.	3 %	4 in.	5 1/2	ź in.	6 ½	4 in.	]
		AG	OG	AG	OG	AG	OG	AG	OG	AG	OG	AG	OG	
		•												CFB2G25
			•											CFB2G25CR
				•										CFB2G30
	2-Gang				•									CFB2G30CR
	z-Gang					•								CFB2G25R
							•							CFB2G25RCR
								•						CFB2G30R
									•					CFB2G30RCR
ity (		•												CFB4G25
ac			•											CFB4G25CR
Сар	Blectrical Requirements - Capacity Gabacity			•										CFB4G30
S -					•									CFB4G30CR
ent						•								CFB4G25R
em							•							CFB4G25RCR
luir								•						CFB4G30R
Rec									•					CFB4G30RCR
all					•									CFB4G30CI
ctric									•					CFB4G25 CFB4G25CR CFB4G30 CFB4G30CR CFB4G25R CFB4G25RCR CFB4G25RCR CFB4G30R CFB4G30RCR CFB4G30RCR
Ele				•										CFB6G30
					•									CFB6G30CR
	6-Gang							•						CFB6G30R
									•					CFB6G30RCR
										•				CFB10G55
											•			CFB10G55CR
	10-Gang											•		CFB10G55R
													•	CFB10G55RCR
		Recta	ngular	Recta	ngular	Ro	und	Ro	und	Recta	ıngular	Ro	und	_
						С	over	Style (	3					



#### **Benefits and Enhancements**

#### Safety

- Flush flange available for tile, finished concrete or Terrazzo
- Surface flange available for carpeted floors with 0.15 in. rise meets ADA requirements
- Hideaway egress doors fold under cover while in use
- 180° opening of main door

#### **Functionality**

- Cables and connections are protected by recessed functionality
- Open architecture sub-plate design
- Common door layout regardless of flange for harmonized look
- Meets UL 514A scrub water requirements with ScrubShield® technology
- Easy selection with common look for all floor types

#### Value

- Enhance building décor with numerous finishes
- Increase durability and longevity with cast aluminum covers

#### **Online Resources**

• BIM models, customer drawings and technical specifications are available on www.hubbell-wiring.com

### **Concrete Pour Pocket Cap**

In concrete applications, all SystemOne Recessed floor boxes include a yellow pour pocket cap.

This factory-installed, field-removable pour pocket cap provides a pocket in the final floor to accept the covers intended for terrazzo, tile, or finished concrete floor. The cap may not be used for carpet, wood or engineered floors.







### 2 Inch Conduit Ready

To meet expanding AV and data needs, the Hubbell SystemOne Recessed Floor Box line readily accepts 2 inch conduits with the use of a 2 inch threaded conduit hub. The offset design allows for less conduit lifting while threading and the hub mounting holes are asymmetrical for installation efficiency.



# **Corrosion Resistant Epoxy Paint**

Intended for on-grade use, the CR version is coated with fusion-bonded epoxy paint to help prevent corrosion.



# **Hubbell SystemOne 2-Gang Recessed Concrete Floor Box**

The Hubbell SystemOne 2-Gang Recessed Concrete Floor Box offers eight styles, satisfying the requirements of almost any commercial building application. Rectangular or round covers, as well as furniture feed covers, are available in a variety of finishes to blend with any existing or new décor. A parallel-device layout reduces plug interference, maximizing functionality and performance.

#### Cover

- 180° cover opening
- Two large cable egress doors
- Listed to UL 514A and UL scrub water compliant
- Die cast aluminum cover construction
- Available in round, rectangular and furniture feed styles
- All covers are ADA compliant



### Box

- Minimum pour depths of 2 ½ in. to 3 ¼ in.
- 16 gauge galvanized sheet metal construction
- Optional fusion-bonded, green epoxy paint for on-grade use
- 6 in. solid conductor ground pigtail in each gang
- 3 in. deep version accepts adapter (CFBHUB2) for 2 in. conduit
- Pre pour adjustment
- Meets UL 514A requirements and are UL scrub water compliant
- Patent pending, labor saving, easy mount device plates

CR version is coated with fusion-bonded epoxy paint to help prevent corrosion and intended for on-grade use.



### **Hubbell SystemOne 2-Gang Floor Boxes**




#### CFB2G30 Series - Rectangular Cover for 3 in. Minimum Pour

- Designed for applications requiring up to 2 in. conduits (with use of CFBHUB2) and a rectangular cover
- When a 3 in. concrete pour is required the insert is removed and requires the finished floor type to be carpet or another engineered floor type

#### Includes:

- Two removable knock-out plates (1 per gang) can be replaced with 2 in. zinc conduit hub (CFBHUB2) when needed
- A ½ in. plastic cover insert is included and allows for easy use in tile, finished concrete or other mediums

Catalog	Box	Min.Pour	Plate	Device	Cover	Knockouts
Number	Type	Depth	Depth	Volume	Series	
CFB2G30 CFB2G30CR	Standard On-grade	3 in.	2 ½ in.	35 cu. in.	24G/2GFF	½ in. to 2 in.*



#### CFB2G25 Series - Rectangular Cover for 2 ½ in. Minimum Pour

- Designed for applications requiring up to 1 in. conduits and a rectangular cover
- When a 2 ½ in. concrete pour is required the insert is removed and requires the finished floor type to be carpet or another engineered floor type

#### Includes:

• A ½ in. plastic cover insert is included and allows for easy use in tile, finished concrete or other mediums

Catalog	Box	Min.Pour	Plate	Device	Cover	Knockouts
Number	Type	Depth	Depth	Volume	Series	
CFB2G25 CFB2G25CR	Standard On-grade	2 ½ in.	2 ½ in.	30 cu. in.	24G/2GFF	½ in. to 1 in.



#### CFB2G30R Series - Round Cover for 3 ¾ in. Minimum Pour

- Designed for applications requiring up to 2 in. conduits (with use of CFBHUB2) and a round cover
- Minimum concrete pour of 3 % in. and includes a collar for post pour adjustment of % in.
- Suitable for all floor finish types

#### Includes:

• Two removable knock-out plates (1 per gang) can be replaced with 2 in. zinc conduit hub (CFBHUB2) when needed

Catalog	Box	Min.Pour	Plate	Device	Cover	Knockouts
Number	Type	Depth	Depth	Volume	Series	
CFB2G30R CFB2G30RCR	Standard On-grade	3 ¾ in.	2 ½ in.	35 cu. in.	CFBS1R6/ CFBS1R6FF	½ in. to 2 in.*



#### CFB2G25R Series - Round Cover for 3 1/4 in. Minimum Pour

- Designed for applications requiring up to 1 in. conduits and a round cover
- Minimum concrete pour of 3 1/4 in. and includes a collar for post pour adjustment of 1/4 in.
- Suitable for all floor finish types

Catalog	Box	Min.Pour	Plate	Device	Cover	Knockouts
Number	Type	Depth	Depth	Volume	Series	
CFB2G25R CFB2G25RCR	Standard On-grade	3 ¼ in.	2 ½ in.	30 cu. in.	CFBS1R6/ CFBS1R6FF	½ in. to 1 in.





<sup>\* 2</sup> in. conduits requiire the use of CFBHUB2 (purchased separately). See page 9.

### **Hubbell SystemOne 2-Gang Covers**

UL 514A Listed



#### **Surface Style Rectangular Covers** (for use with carpet, tile, VCT and other engineered floors)

- Compatible with CFB2G25, CFB2G25CR, CFB2G30 and CFB2G30CR
- Cover dimensions 11 11/16 in. x 7 3/16 in. and two large cable egress doors and access 180° opening
- Maximum static load of 800 lbs. with 2x safety factor\*

Finish	Flush Surface	With Insert	Furniture Feed (1 in. and 2 in. Plugs)
Aluminum Powder Coated	24GCCVRALU	24GCCVRALUC	2GCFFCVRALU
Black Powder Coated	24GCCVRBK	24GCCVRBKC	2GCFFCVRBK
Brass Powder Coated	24GCCVRBRS	24GCCVRBRSC	2GCFFCVRBRS
Bronze Powder Coated	24GCCVRBRZ	24GCCVRBRZC	2GCFFCVRBRZ
Satin Nickel Powder Coated	24GCCVRNK	24GCCVRNKC	2GCFFCVRNK









#### Flush Style Rectangular Covers (for use with tile, finished concrete and Terrazzo floors)

- Compatible with CFB2G25, CFB2G25CR, CFB2G30 and CFB2G30CR
- Cover dimensions 10 11/16 in. x 6 3/16 in. and two large cable egress doors and access 180° opening
- Maximum static load of 800 lbs. with 2x safety factor\*

Fin	ish	Flush Surface	With Insert	Furniture Feed (1 in. and 2 in. Plugs)
Alu	ıminum Powder Coated	24GTCVRALU	24GTCVRALUC	2GTFFCVRALU
Bla	ack Powder Coated	24GTCVRBK	24GTCVRBKC	2GTFFCVRBK
Bra	ass Powder Coated	24GTCVRBRS	24GTCVRBRSC	2GTFFCVRBRS
Bro	onze Powder Coated	24GTCVRBRZ	24GTCVRBRZC	2GTFFCVRBRZ
Sa	tin Nickel Powder Coated	24GTCVRNK	24GTCVRNKC	2GTFFCVRNK









#### **Round Covers** (for use with all floor types)

- Compatible with CFB2G25R, CFB2G25RCR, CFB2G30R and CFB2G30RCR
- Cover has a 7 1/2 in. outer diameter and two large cable egress doors and access 180° opening
- Maximum static load of 1000 lbs. with 2x safety factor\*

Finish	Flush Surface	Furniture Feed (¾ in. and 2 in. Plugs
Brushed Aluminum	CFBS1R6CVRALU	CFBS1R6FFCVRALU
Black Powder Coated	CFBS1R6CVRBLK	CFBS1R6FFCVRBLK
Brass Plated	CFBS1R6CVRBRS	CFBS1R6FFCVRBRS
Bronze Plated	CFBS1R6CVRBRZ	CFBS1R6FFCVRBRZ
Satin Nickel Plated	CFBS1R6CVRNKL	CFBS1R6FFCVRNKL







<sup>\*</sup> Load applied through a 3 in. (76mm) mandrel in center of the cover.



# **Hubbell SystemOne 2-Gang Plates and Accessories**



#### Plates for use in 2-, 4- and 6-Gang Floor Boxes

• UL 5	14A listed			
Plate Style	(1) Decorator Opening	(1) Duplex Opening	(2) Extron® MAAP Openings	(2) Extron® Openings
Cat. No.	FBMPREC	FBMPDUP	FBMPMAAP	FBMPAAP
		00		
Plate Style	(2) 1U Hubbell iStation Openings	(1) 1.5U Hubbell iStation Opening	(1) Simplex Opening 1.40 in. Diameter	(1) Twist-Lock® Opening 1.60 in. Diameter
Cat. No.	FBMP2IM	FBMP15IM	FBMP139	FBMP156
Plate Style	1-Gang Blank	Cable Feed Through with Bushing	(1) Opening for TracJack® or Series II®	(1) Opening with Hubbell ISF6 Frame for Keystone Jacks
Cat. No.	FBMPBNK	FBMPFT	FBMPTRAC	FBMP6KS

#### **Pre-Wired Device Plates**

- Reduces wiring and installation times
- 8 in. stranded leads mounted to the face plate

Description	Туре	15A	20A
Duplex, Gray	Standard	PWFBMPCR15GRY	PWFBMPCR20GRY
	Tamper-Resistant	PWFBMPCR15GRYTR	PWFBMPCR20GRYTR
Decorator, Gray	Standard	PWFBMPDR15GRY	PWFBMPDR20GRY
	Tamper-Resistant	PWFBMPDR15GRYTR	PWFBMPDR20GRYTR





#### Accessories

Description		Catalog Number
2 in. threaded zinc hub for use with CFB2G30, CFB40 CFB6G30 series floor boxes; replaces CFBKOPLATE		CFBHUB2
Replacement knock-out plate Replacement knock-out plate with epoxy coating		CFBKOPLATE CFBKOPLATECR
Replacement wire-way, used to pass wires from one of to the other, for use in CFB2G30/CR rectangular boxes	•	CFB2WW
Stackable ring to increase box height and concrete pour increments above top plane of floor box. One ring per ¾ in Must be installed before concrete pour.	, ,	
Finished floor height adjustment ring - increase post pour adjustment; use with <b>CFBS1R6</b> cover series	0 - ¼ in. ¼ in ½ in. ½ in ¾ in.	CFB6RCVRR1* CFB6RCVRR2 CFB6RCVRR3

<sup>\*</sup>Included with standard CFB2G30R and CFB2G25R series.











Extron® is a registered trademark of Extron Electronics.

## **Hubbell SystemOne 4-Gang Recessed Concrete Floor Box**

Similar to the 2-Gang Recessed Concrete Floor Box, Hubbell's SystemOne 4-Gang Recessed Concrete Floor Box is available with rectangular or round covers. Ten different styles make it possible to meet the electrical requirements of most commercial projects - new construction or renovation. The parallel device layout maximizes functionality which can be limited when devices are mounted 90° from one another.

#### Cover

- 180° cover opening
- Two large cable egress doors
- Listed to UL 514A and UL scrub water compliant
- Die cast aluminum cover construction
- Available with round or rectangular covers

All covers are ADA compliantPost pour adjustment



### Box

- Minimum pour depths of 2 ½ in. to 3 ¾ in.
- 16 gauge galvanized sheet metal and cast iron construction
- Optional fusion-bonded, green epoxy paint for on-grade use
- 6 in. solid conductor ground pigtail in each gang
- 3 in. deep version accepts adapter (CFBHUB2) for 2 in. conduit
- Pre pour adjustment
- Meets UL 514A requirements and are scrub water compliant
- Patent pending, labor saving, easy mount device plates

CR version is coated with fusion-bonded epoxy paint to help prevent corrosion and intended for on-grade use.



### **Hubbell SystemOne 4-Gang Floor Boxes**



#### CFB4G30 Series – Rectangular Covers for 3 in. Minimum Pour

- Designed for applications requiring up to 2 in. conduits (with use of CFBHUB2) and a rectangular cover
- When a 3 in. concrete pour is required the insert is removed and requires the finished floor type to be carpet or another engineered floor type

#### Includes:

- Four removable knock-out plates (1 per gang) can be replaced with 2 in. zinc conduit hub (CFBHUB2)
  when needed
- A ½ in. plastic cover insert is included and allows for easy use in tile, finished concrete or other mediums

Catalog Number	Box Type	Min.Pour Depth	Plate Depth	Device Volume	Cover Series	Knockouts
CFB4G30 CFB4G30CR	Standard On-grade	3 in.	2 ½ in.	32.5 cu. in.	24G	½ in. to 2 in.*
CFB4G30CI	Cast Iron	3 ¾ in.	2 ½ in.	32.5 cu. in.	24G	¾ in. to 1½ in.





#### CFB4G25 Series - Rectangular Covers for 2 ½ in. Minimum Pour

- Designed for applications requiring up to 1 in. conduits and a rectangular cover
- When a 2 ½ in. concrete pour is required the insert is removed and requires the finished floor type to be carpet or another engineered floor type

#### Includes:

• A ½ in. plastic cover insert is included and allows for easy use in tile, finished concrete or other mediums

Catalog	Box	Min.Pour	Plate	Device	Cover	Knockouts
Number	Type	Depth	Depth	Volume	Series	
CFB4G25 CFB4G25CR	Standard On-grade	2 ½ in.	2 ½ in.	26.5 cu. in.	24G	½ in. to 1 in.





#### CFB4G30R Series - Round Covers for 3 ¾ in. Minimum Pour

- Designed for applications requiring up to 2 in. conduits (with use of CFBHUB2) and a round cover
- Minimum concrete pour of 3 % in. and includes a collar for post pour adjustment of 1/4 in.
- Suitable for all floor finish types

#### Includes:

 Four removable knock-out plates (1 per gang) can be replaced with 2 in. zinc conduit hub (CFBHUB2) when needed

Catalog Number	Box Type	Min.Pour Depth	Plate Depth	Device Volume	Cover Series	Knockouts
CFB4G30R CFB4G30RCR	Standard On-grade	3 ¾ in.	2 ½ in.	32.5 cu. in.	CFBS1R8	½ in. to 2 in.*
CFB4G30RCI	Cast Iron	4 in.	2 ½ in.	32.5 cu. in.	CFBS1R8	34 in. to 1½ in.





#### CFB4G25R Series - Round Covers for 3 1/4 in. Minimum Pour

- Designed for applications requiring up to 1 in. conduits and a round cover
- Minimum concrete pour of 3 ¼ in. and includes a collar for post pour adjustment of ¼ in.
- Suitable for all floor finish types

Catalog	Box	Min.Pour	Plate	Device	Cover	Knockouts
Number	Type	Depth	Depth	Volume	Series	
CFB4G25R CFB4G25RCR	Standard On-grade	3 ¼ in.	2 ½ in.	26.5 cu. in.	CFBS1R8	½ in. to 1 in.





<sup>\* 2</sup> in. conduits requiire the use of **CFBHUB2** (purchased separately). See page 13.

## **Hubbell SystemOne 4-Gang Covers**

UL 514A Listed



#### Surface Style Rectangular Covers (for use with carpet, tile, VCT and other engineered floors)

- Compatible with CFB4G25, CFB2G25CR, CFB4G30, CFB4G30CR and CFB4G30CI
- Cover dimensions 11 11/16 in. x 7 3/16 in. and two large cable egress doors and access 180° opening
- Maximum static load of 800 lbs. with 2x safety factor\*

Finish	Flush Surface	With Insert
Aluminum Powder Coated	24GCCVRALU	24GCCVRALUC
Black Powder Coated	24GCCVRBK	24GCCVRBKC
Brass Powder Coated	24GCCVRBRS	24GCCVRBRSC
Bronze Powder Coated	24GCCVRBRZ	24GCCVRBRZC
Satin Nickel Powder Coated	24GCCVRNK	24GCCVRNKC







#### Flush Style Rectangular Covers (for use with tile, finished concrete and Terrazzo floors)

- Compatible with CFB4G25, CFB2G25CR, CFB4G30, CFB4G30CR and CFB4G30CI
- Cover dimensions 10 11/16 in. x 6 3/16 in. and two large cable egress doors and access 180° opening
- Maximum static load of 800 lbs. with 2x safety factor\*

Finish	Flush Surface	With Insert	
Aluminum Powder Coated	24GTCVRALU	24GTCVRALUC	
Black Powder Coated	24GTCVRBK	24GTCVRBKC	
Brass Powder Coated	24GTCVRBRS	24GTCVRBRSC	
Bronze Powder Coated	24GTCVRBRZ	24GTCVRBRZC	
Satin Nickel Powder Coated	24GTCVRNK	24GTCVRNKC	







#### Round Covers (for use with all floor types)

- Compatible with CFB4G25R, CFB4G25RCR, CFB4G30R, CFB4G30RCR and CFB4G30RCI
- Cover has a 9 ½ in. outer diameter and two large cable egress doors and access 180° opening
- Maximum static load of 1000 lbs. with 2x safety factor\*

Finish	Flush Surface
Brushed Aluminum	CFBS1R8CVRALU
Black Powder Coated	CFBS1R8CVRBLK
Brass Plated	CFBS1R8CVRBRS
Bronze Plated	CFBS1R8CVRBRZ
Satin Nickel Plated	CFBS1R8CVRNKL





<sup>\*</sup> Load applied through a 3 in. (76mm) mandrel in center of the cover.



# **Hubbell SystemOne 4-Gang Plates and Accessories**



#### Plates for use in 2-, 4- and 6-Gang Floor Boxes

•	UL 514A	listed
---	---------	--------

Plate	(1) Decorator	(1) Duplex	(2) Extron®	(2) Extron®
Style	Opening	Opening	MAAP Openings	Openings
Cat. No	FBMPREC	FBMPDUP	FBMPMAAP	FBMPAAP









Cat. No.	FBMP2IM
Style	iStation Openings
Plate	(2) 1U Hubbell

(1) 1.5U Hubbell iStation Opening

FBMP15IM

**FBMPFT** 

(1) Simplex Opening 1.40 in. Diameter

**FBMP139** 

(1) Twist-Lock® Opening 1.60 in. Diameter

**FBMP156** 

FBMP6KS









	THE	-	WATER D
Plate			

Style

Cable Feed Through with Bushing

(1) Opening for TracJack® or Series II®

**FBMPTRAC** 


(1) Opening with Hubbell ISF6 Frame for Keystone Jacks



1-Gang Blank







#### **Pre-Wired Device Plates**

- Reduces wiring and installation times
- 8 in. stranded leads mounted to the face plate

Description	Туре	15A	20A
Duplex, Gray	Standard	PWFBMPCR15GRY	PWFBMPCR20GRY
	Tamper-Resistant	PWFBMPCR15GRYTR	PWFBMPCR20GRYTR
Decorator, Gray	Standard	PWFBMPDR15GRY	PWFBMPDR20GRY
	Tamper-Resistant	PWFBMPDR15GRYTR	PWFBMPDR20GRYTR





#### **Accessories**

Description		Catalog Number
2 in. threaded zinc hub for use with CFB2G30, CFB4G	CFBHUB2	
CFB6G30 series floor boxes; replaces CFBKOPLATE		
Replacement knock-out plate	Standard	CFBKOPLATE
	<b>Epoxy Coating</b>	CFBKOPLATECR
Replacement wire-way, used to pass wires from one	CFB4G30/CR	CFB46WW
compartment to the other, for use in rectangular boxes	CFB4G25/CR	CFB4WW
Stackable ring to increase box height and concrete pour	depth by ¾ in.	CFB8RCVRR075
increments above top plane of floor box. One ring per 3/4 ir	n. depth increase.	
Must be installed before concrete pour.		
Finished floor height adjustment ring - increase post	0 - ¼ in.	CFB8RCVRR1*
pour adjustment; use with CFBS1R8 cover series	1⁄4 in 1⁄2 in.	CFB8RCVRR2
	½ in ¾ in.	CFB8RCVRR3









CFB46DIV

Replacement low voltage divider

<sup>\*</sup>Included with standard CFB4G30R and CFB4G25R series.

## **Hubbell SystemOne 6-Gang Recessed Concrete Floor Box**

Increased power, data, and AV capacity is what the Hubbell SystemOne 6-Gang Recessed Concrete Floor Box was designed to handle. Four styles allow the floor box to work within almost any commercial application to enhance connectivity. Rectangular and round covers are available in a variety of finishes that work with any aesthetic or finish.

#### Cover

- 180° cover opening
- Two large cable egress doors
- Listed to UL 514A and UL scrub water compliant
- Die cast aluminum cover construction
- Available with round or rectangular covers
- All covers are ADA compliant
- Post pour adjustment



- Minimum pour depth of 3 in. to 3 ¾ in.
- 16 gauge galvanized sheet metal construction
- Optional fusion-bonded, green epoxy paint for on-grade use
- 6 in. solid conductor ground pigtail in each gang
- 3 in. deep version accepts adapter (CFBHUB2) for 2 in. conduit
- Pre pour adjustment
- Meets UL 514A requirements and are scrub water compliant
- Patent pending, labor saving, easy mount device plates

CR version is coated with fusion-bonded epoxy paint to help prevent corrosion and intended for on-grade use.



### **Hubbell SystemOne 6-Gang Floor Boxes**



#### CFB6G30 Series – Rectangular Covers for 3 in. Minimum Pour

- Designed for applications requiring up to 2 in. conduits (with use of CFBHUB2) and a rectangular cover
- When a 3 in. concrete pour is required the insert is removed and requires the finished floor type to be carpet or another engineered floor type

#### Includes:

- Eight removable knock-out plates (1 per center device, 2 per gang) can be replaced with 2 in. zinc conduit hub (CFBHUB2) when needed
- A ½ in. plastic cover insert is included and allows for easy use in tile, finished concrete or other mediums

Catalog	Box	Min.Pour	Plate	Device	Cover	Knockouts
Number	Type	Depth	Depth	Volume	Series	
CFB6G30 CFB6G30CR	Standard On-grade	3 in.	2 ½ in.	33 cu. in./ 89 cu. in	610G	½ in. to 2 in.*





#### CFB6G30R Series - Round Covers for 3 ¾ in. Minimum Pour

- Designed for applications requiring up to 2 in. conduits (with use of CFBHUB2) and a round cover
- Minimum concrete pour of 3 ¾ in. and includes a collar for post pour adjustment of ¼ in.
- Suitable for all floor finish types

#### Includes:

 Eight removable knock-out plates (1 per center device, 2 per gang) can be replaced with 2 in. zinc conduit hub (CFBHUB2) when needed

Catalog	Box	Min.Pour	Plate	Device	Cover	Knockouts
Number	Type	Depth	Depth	Volume	Series	
CFB6G30R CFB6G30RCR	Standard On-grade	3 ¾ in.	2 ½ in.	33 cu. in./ 89 cu. in	CFBS1R8	½ in. to 2 in.*




#### **Oversized Gangs**

The 6-Gang floor box provides:

- Two (2) high capacity feed-thru gangs allow for extra capacity when pulling wires or cables for a run of boxes. Only one gang is needed when feeding a single service.
- Four (4) standard gangs allow for maximum flexibility in configuring the box.

Note: Each box has a total of 6 1-Gang positions as shown below.







<sup>\* 2</sup> in. conduits requiire the use of **CFBHUB2** (purchased separately). See page 17.

# **Hubbell SystemOne 6-Gang Covers**

UL 514A Listed



#### **Surface Style Rectangular Covers** (for use with carpet, tile, VCT and other engineered floors)

- Compatible with CFB6G30 and CFB6G30CR
- Cover dimensions 11 ½ in. x 10 in. and two large cable egress doors and access 180° opening
- Maximum static load of 1500 lbs. with 2x safety factor\*

Finish	Flush Surface	With Insert
Aluminum Powder Coated	610GCCVRALU	610GCCVRALUC
Black Powder Coated	610GCCVRBK	610GCCVRBKC
Brass Powder Coated	610GCCVRBRS	610GCCVRBRSC
Bronze Powder Coated	610GCCVRBRZ	610GCCVRBRZC
Satin Nickel Powder Coated	610GCCVRNK	610GCCVRNKC







#### Flush Style Rectangular Covers (for use with tile, finished concrete and Terrazzo floors)

- Compatible with CFB6G30 and CFB6G30CR
- Cover dimensions 10 ½ in. x 9 in. and two large cable egress doors and access 180° opening
- Maximum static load of 1500 lbs. with 2x safety factor\*

Finish	Flush Surface	With Insert
Aluminum Powder Coated	610GTCVRALU	610GTCVRALUC
Black Powder Coated	610GTCVRBK	610GTCVRBKC
Brass Powder Coated	610GTCVRBRS	610GTCVRBRSC
Bronze Powder Coated	610GTCVRBRZ	610GTCVRBRZC
Satin Nickel Powder Coated	610GTCVRNK	610GTCVRNKC








#### Round Covers (for use with all floor types)

- Compatible with CFB6G30R and CFB6G30RCR
- Cover has a 91/2 in. outer diameter and two large cable egress doors and access 180° opening
- Maximum static load of 1000 lbs. with 2x safety factor\*

Finish	Flush Surface
Brushed Aluminum	CFBS1R8CVRALU
Black Powder Coated	CFBS1R8CVRBLK
Brass Plated	CFBS1R8CVRBRS
Bronze Plated	CFBS1R8CVRBRZ
Satin Nickel Plated	CFBS1R8CVRNKL





<sup>\*</sup> Load applied through a 3 in. (76mm) mandrel in center of the cover.



# **Hubbell SystemOne 6-Gang Plates and Accessories**



#### Plates for use in 2-, 4- and 6-Gang Floor Boxes

• (	JL 5°	14A	listed
-----	-------	-----	--------

Plate	(1) Decorator	(1) Duplex	(2) Extron®	(2) Extron®	
Style	Opening	Opening	MAAP Openings	Openings	
Cat. No	. FBMPREC	FBMPDUP	FBMPMAAP	FBMPAAP	









Style	iStation Openings
Plate	(2) 10 Hubbell

(1) 1.5U Hubbell iStation Opening

(1) Simplex Opening 1.40 in. Diameter

(1) Twist-Lock® Opening 1.60 in. Diameter





**FBMP139** 



FBMP6KS









Plate 1-Gang Blank Style

Cat. No. FBMPBNK

Cable Feed Through with Bushing

**FBMPFT** 

(1) Opening for TracJack® or Series II®

(1) Opening with Hubbell ISF6 Frame for Keystone Jacks







**FBMPTRAC** 



#### **Pre-Wired Device Plates**

- Reduces wiring and installation times
- 8 in. stranded leads mounted to the face plate

Description	Туре	15A	20A
Duplex, Gray	Standard	PWFBMPCR15GRY	PWFBMPCR20GRY
	Tamper-Resistant	PWFBMPCR15GRYTR	PWFBMPCR20GRYTR
Decorator, Gray	Standard	PWFBMPDR15GRY	PWFBMPDR20GRY
	Tamper-Resistant	PWFBMPDR15GRYTR	PWFBMPDR20GRYTR





#### Accessories

Accessories		
Description		Catalog Number
2 in. threaded zinc hub for use with CFB2G30, CFB4GCCFB6G30 series floor boxes; replaces CFBKOPLATE	CFBHUB2	
Replacement knock-out plate	Standard Epoxy Coating	CFBKOPLATE CFBKOPLATECR
Replacement wire-way, used to pass wires from one compartment to the other, for use in rectangular boxes	CFB4G30/CR	CFB46WW
Stackable ring to increase box height and concrete pour increments above top plane of floor box. One ring per ¾ in. Must be installed before concrete pour.	, ,	CFB8RCVRR075

	½ in ¾ in.	CFB8RCVRR3
pour adjustment; use with CFBS1R8 cover series	1/4 in 1/2 in.	CFB8RCVRR2
Finished floor height adjustment ring - increase post	0 - ¼ in.	CFB8RCVRR1*

CFB8RCVRR3 CFB46DIV Replacement low voltage divider



<sup>\*</sup>Included with standard CFB6G30R series.

# **Hubbell SystemOne 10-Gang Recessed Concrete Floor Box**

With maximum capacity in a small footprint, the 10-Gang box provides a uniform look with rectangular or round covers that are available in several finishes to complement existing décor. Electrical devices are mounted vertically and are mounted to the plate prior to securing it to the box. Two inch knockouts are designed into each box allowing for simple installation of AV cables with pre-connectorized heads and specific bend radius requirements.

#### Cover

- 180° cover opening
- Two large cable egress doors
- Listed to UL 514A and UL scrub water compliant
- Die cast aluminum cover construction
- Available with round or rectangular covers
- All covers are ADA compliant
- Post pour adjustment



- Box
- 16 gauge galvanized sheet metal construction
- Optional fusion-bonded, green epoxy paint for on-grade use
- 6 in. solid conductor ground pigtail in each gang
- Pre pour adjustment
- Meets UL 514A requirements and are scrub water compliant

CR version is coated with fusion-bonded epoxy paint to help prevent corrosion and intended for on-grade use.



### **Hubbell SystemOne 10-Gang Floor Boxes**



#### CFB10G55 Series – Rectangular Covers for 5 ½ in. Minimum Pour

- Designed for applications requiring up to 2 in. conduits (integrated 2 in. knockouts) and a rectangular cover
- When a 5 ½ in. concrete pour is required the insert is removed and requires the finished floor type to be carpet or another engineered floor type

#### Includes:

• A ½ in. plastic cover insert is included and allows for easy use in tile, finished concrete or other mediums



Catalog	Box	Min.Pour	Plate	Device	Cover	Knockouts
Number	Type	Depth	Depth	Volume	Series	
CFB10G55 CFB10G55CR	Standard On-grade	5 ½ in.	2 ½ in.	33 cu. in./ 89 cu. in	610G	¾ in. to 2 in.



#### CFB10G55R Series - Round Covers for 6 1/4 in. Minimum Pour


- Designed for applications requiring up to 2 in. conduits (integrated 2 in. knockouts) and a round cover
- Minimum concrete pour of 6 ¼ in. and includes a collar for post pour adjustment of ¼ in.
- Suitable for all floor finish types

Catalog	Box	Min.Pour	Plate	Device	Cover	
Number	Type	Depth	Depth	Volume	Series	Knockouts
CFB10G55R CFB10G55RCR	Standard On-grade	6 ¼ in.	2 ½ in.	33 cu. in./ 89 cu. in	CFBS1R8	¾ in. to 2 in.





#### Plate Layout - NEC® Required Volume





**CFB10NEMA** 



FB10MPNEMA4G



## **Hubbell SystemOne 10-Gang Covers**

UL 514A Listed



#### Surface Style Rectangular Covers (for use with carpet, tile, VCT and other engineered floors)

- Compatible with CFB10G55 and CFB10G55CR
- Cover dimensions 11 ½ in. x 10 in. and two large cable egress doors and access 180° opening
- Maximum static load of 1500 lbs. with 2x safety factor\*

Finish	Flush Surface	With Insert
Aluminum Powder Coated	610GCCVRALU	610GCCVRALUC
Black Powder Coated	610GCCVRBK	610GCCVRBKC
Brass Powder Coated	610GCCVRBRS	610GCCVRBRSC
Bronze Powder Coated	610GCCVRBRZ	610GCCVRBRZC
Satin Nickel Powder Coated	610GCCVRNK	610GCCVRNKC







#### Flush Style Rectangular Covers (for use with tile, finished concrete and Terrazzo floors)

- Compatible with CFB10G55 and CFB10G55CR
- Cover dimensions 10 ½ in. x 9 in. and two large cable egress doors and access 180° opening
- Maximum static load of 1500 lbs. with 2x safety factor\*

Surface With Insert	
TCVRALU 610GTCV	RALUC
TCVRBK 610GTCV	RBKC
TCVRBRS 610GTCV	RBRSC
TCVRBRZ 610GTCV	RBRZC
TCVRNK 610GTCV	RNKC
\ \ \ \ \ \ \ \ \ \ \ \ \ \ \ \ \ \ \	GTCVRALU 610GTCV GTCVRBK 610GTCV GTCVRBRS 610GTCV GTCVRBRZ 610GTCV







#### Round Covers (for use with all floor types)

- Compatible with CFB10G55R and CFB10G55RCR
- Cover has a 91/2 in. outer diameter and two large cable egress doors and access 180° opening
- Maximum static load of 1000 lbs. with 2x safety factor\*

Finish	Flush Surface
Brushed Aluminum	CFBS1R8CVRALU
Black Powder Coated	CFBS1R8CVRBLK
Brass Plated	CFBS1R8CVRBRS
Bronze Plated	CFBS1R8CVRBRZ
Satin Nickel Plated	CFBS1R8CVRNKL





<sup>\*</sup> Load applied through a 3 in. (76mm) mandrel in center of the cover.



### **Hubbell SystemOne 10-Gang Plates and Accessories**



#### **CFB10 Series - Plates**

17000			170.00		1000
Cat. No.	FB10MPREC	FB10MPDUP	FB10MPBNK	FB10MPKEY	FB10MPTRAC
Style	Opening	Opening	Blank	Including Hubbell ISF6GY	(6) Ortronics TrackJack®
Plate	(1) Decorator	(1) Duplex		Decorator Opening Plate	(2) Openings to Accommodate





FB10MP2A



FB10MPMAAP







Cat No	ER10TLA
Style	(Uses 2 Gangs)
Plate	1.60 in. Dia.
	(1) Twist-Lock® Opening

g (1) Simplex Opening 1.40 in. Dia. (Uses 2 Gangs) FB10TLX

1.60 in. Dia. (Uses 3 Gangs) FB10TLB

(2) Twist-Lock® Opening (2) Simplex Opening 1.40 in. Dia. (Uses 3 Gangs) FB10TLY

(1) Opening for Appliance Receptacle (Uses 3 Gangs) FB10MP3GAPP











Plate Style Cat. No. FB10TLC

Cat. No.

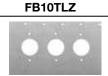
(3) Twist-Lock® Opening 1.60 in. Dia. (Uses 5 Gangs)

(3) Simplex Opening 1.40 in. Dia. (Uses 5 Gangs)

(2) 2-Gang. Meets NEMA Spacing Ideal for Crestron® DM -TX Product and Power **CFB10NEMA** 

(4) Single Service Openings Utilizing NEMA Wallplate (Uses 5 Gangs)









#### **Pre-Wired Device Plates**

- · Reduces wiring and installation times
- 8 inch stranded leads mounted to the face plate

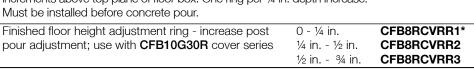
Description	Type	15A	20A
Duplex, Gray	Standard	PWFB10MPCR15GRY	PWFB10MPCR20GRY
	Tamper-Resistant	PWFB10MPCR15GRYTR	PWFB10MPCR20GRYTR
Decorator, Gray	Standard	PWFB10MPDR15GRY	PWFB10MPDR20GRY
	Tamper-Resistant	PWFB10MPDR15GRYTR	PWFB10MPDR20GRYTR





#### **Accessories**

Description	Catalog Number
Replacement wire-way, used to pass wires from one compartment	CFB10WW
to the other, for use in CFB10G55/CR rectangular boxes	
Replacement low voltage divider	CFB10DIV
Stackable ring to increase box height and concrete pour depth by ¾ in. increments above top plane of floor box. One ring per ¾ in. depth increase. Must be installed before concrete pour.	CFB8RCVRR075
Finished floor height adjustment ring - increase post 0 - 1/4 in	CFR8RCVRR1*





<sup>\*</sup>Included with standard CFB10G30R series.



FSR® is a registered trademark of FSR Inc.

Crestron® is a registered trademark of Crestron Electronics, Inc. TracJack®, Series II® and Ortronics® are registered trademarks of Ortronics/Legrand.



# **Selecting a Raised Access Floor Box**

To assist with the floor box selection process please have the following information available:

Electrical requirements:	Box depth	Cover style:
Power (each electrical device requires one gang) Data/AV (consult manufacturers' specification for size/volume requirements), number required. Add up total number to determine needed capacity. If necessary capacity is not shown round up to next size. Example: 9-Gang rounds up to a 10-Gang floor box.	Determine maximum tile thickness and station height and add together. Box depth can not exceed total.	Round Rectangular

Once this information is gathered start on the right column "capacity" select necessary box, then select the concrete pour depth and on-grade or above-grade application, and finally cover style. Locate inter connecting point of all three categories and move to right to select correct catalog number.

- Capacity: Select necessary box.
- 2 Box Depth: Determine maximum possible depth (tile and station height total) and select a depth less than the calculated height.
- ① Cover Style: Select Round or Rectangular, not all box sizes are available in round.
- ① Locate interconnecting point of all three categories and move to right to select correct catalog number.

		2 ½ in.	3 in.	2 ½ in.	5 in.	5 ½ in.	6 ¼ in.			
				•				AFB2G25		
	0.00===			•				AFB2G25CHI		
	2-Gang				•			AFB2G50	er 4	
					•			AFB2G50CHI	lumk	
•		•						AFB4G25	Catalog Number	
Capacity	4-Gang		•						AFB4G25CHI	Cata
Сар					•			AFB4G50	Correct	
					•			AFB4G50CHI	Cori	
							•	RAFB4BASE	Select	
	10.0					•		AFB10G55	Se	
	10-Gang					•		AFB10G55CHI		
		Rectangular	Rectangular	Furniture Feed	Furniture Feed	Rectangular	Round			
	Cover Style 3									





### **Benefits and Enhancements**

#### Safety

- Low profile flanges meet ADA requirements
- Hide-away egress door fold under cover while in use
- 180° opening of main doors

#### **Functionality**


- Cables and connections are protected by recessed functionality
- Open architecture sub-plate design
- Dirt ingress reduced by egress door brushes
- Meets UL 514A scrub water requirements with ScrubShield® technology
- Easy selection with common flange for all floor types
- Round and rectangular box versions available



- Enhance building décor with numerous finishes
- Increase durability and longevity with cast aluminum covers

#### **Online Resources**

• BIM models, customer drawings and technical specifications are available on www.hubbell-wiring.com







# SystemOne for Raised Access Floors

## **Hubbell SystemOne 2-Gang Rectangular Raised Access Floor Box**

Ideal for applications that call for basic power and data/AV requirements. The 2-Gang boxes can be used as an access point to electrical or data connections, or as a furniture feed to power interior furniture partitions. Available in two box depths, the 2 ½ in. depth works well in floors using short pedestals; the 5 in. depth is ideal for furniture feed applications. The rectangular covers are available in assorted finishes to enhance any design scheme.

#### Cover

- 180° cover opening
- Two large cable egress doors
- Listed to UL 514A and UL scrub water compliant
- Die cast aluminum cover construction
- All covers are ADA compliant
- Furniture feed covers available



- 16 gauge galvanized sheet metal construction
- 6 in. solid conductor ground pigtail in each gang
- 2 ½ in. or 5 in. box depths

Box

- 5.0 in. deep box allows for 2 in. conduits
- Mounts in tiles 3/4 in. to 2 in. thick
- Fits is 6 ¾ in. x 12 7/8 in. opening
- Patent pending, labor saving, easy mount device plates



### 2-Gang Rectangular Floor Boxes, Covers and Plates



#### **AFB2G Series – Rectangular Box**

- Designed for wood and tile applications
- 5 in. deep box allows for 2 in. conduits ideal for furniture feed applications
- 2 ½ in. provides a solution for floors using short pedestals

Catalog Number	Box Type	Knockouts	Box Depth	Max Tile Thickness	Plate Depth	Device Volume	Cover Series
AFB2G50 AFB2G50CHI	Standard Chicago	½ in. to 2 in. None	5 in.	2 in.	2 ½ in.	60 cu. in.	2GAFB
AFB2G25 AFB2G25CHI	Standard Chicago	½ in. and ¾ in. None	2 ½ in.	2 in.	2 ½ in.	30 cu. in.	2GAFB



#### Rectangular Covers (for use with raised access tiles and wood floors)

- Die cast construction available in five finishes
- UL 514A listed
- Furniture feed includes one 2 in. conduit hub and one 1 in. conduit hub with reducer to ¾ in.
- Maximum static load of 800 lbs with 2x safety factor\*

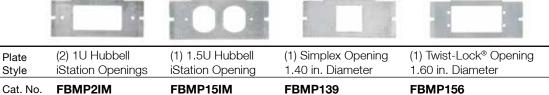
Finish	Surface Style Cover	Surface Style Cover with Insert	Furniture Feed Cover
Aluminum Powder Coated	2GAFBCVRALU	2GAFBCVRALUC	2GAFBFFCVRALU
Black Powder Coated	2GAFBCVRBK	2GAFBCVRBKC	2GAFBFFCVRBK
Brass Powder Coated	2GAFBCVRBRS	2GAFBCVRBRSC	2GAFBFFCVRBRS
Bronze Powder Coated	2GAFBCVRBRZ	2GAFBCVRBRZC	2GAFBFFCVRBRZ
Satin Nickel Powder Coated	2GAFBCVRNK	2GAFBCVRNKC	2GAFBFFCVRNK



<sup>\*</sup> Load applied through a 3 in. (76mm) mandrel in center of the cover.



Plates - for	use in 2, 4 and 6-Gang Floor Boxes





Cat. No.	FBMPBNK	FBMPFT	FBMPTRAC	FBMP6KS
Style	1-Gang Blank	with Bushing	TracJack® or Series II®	Frame for Keystone Jacks
Plate		Cable Feed Through	(1) Opening for	(1) Opening w/ Hubbell ISF6











# **SystemOne for Raised Access Floors**

## **Hubbell SystemOne 4-Gang Rectangular Raised Access Floor Box**

The Hubbell SystemOne 4-Gang Recessed Raised Access Floor Box delivers AV plus power. Similar to the 2-Gang recessed raised access floor box, the 4-Gang 2 ½ inch box depth provides a solution for floors using short pedestals. The 5 inch depth is ideal for applications with a lot of requirements. Rectangular covers in a variety of finishes will match any existing or new style.

#### Cover

- 180° cover opening
- Two large cable egress doors
- Listed to UL 514A and UL scrub water compliant
- Die cast aluminum cover construction
- All covers are ADA compliant



• Fits is 11 in. x 11 in. opening

• Patent Pending, labor saving, easy mount device plates



# 4-Gang Floor Rectangular Boxes, Covers and Plates



#### **AFB4G Series – Rectangular Box**

- Designed for wood and tile applications
- 2 ½ in. provides a solution for floors using short pedestals
- 5 in. deep box allows for 2 in. conduits ideal for furniture feed applications

Catalog Number	Box Type	Knockouts	Box Depth	Max Tile Thickness	Plate Depth	Device Volume	Cover Series
AFB4G50 AFB4G50CHI	Standard Chicago	½ in. to 2 in. None	5 in.	2 in.	2 ½ in.	57.5 cu. in.	4GAFB
AFB4G25 AFB4G25CHI	Standard Chicago	½ in. and ¾ in. None	2 ½ in.	2 in.	2 ½ in.	26.5 cu. in.	4GAFB





#### Rectangular Covers (for use with raised access tiles and wood floors)

- Die cast construction available in five finishes
- UL 514A listed
- Maximum static load of 1500 lbs with 2x safety factor\*

Finish	Surface Style Cover	Surface Style Cover with Insert	
Aluminum Powder Coated	4GAFBCVRALU	4GAFBCVRALUC	
Black Powder Coated	4GAFBCVRBK	4GAFBCVRBKC	
Brass Powder Coated	4GAFBCVRBRS	4GAFBCVRBRSC	
Bronze Powder Coated	4GAFBCVRBRZ	4GAFBCVRBRZC	
Satin Nickel Powder Coated	4GAFBCVRNK	4GAFBCVRNKC	

<sup>\*</sup> Load applied through a 3 in. (76mm) mandrel in center of the cover.

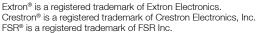


Plates for use in 2,	4 and 6-Gang	Floor Boxes
----------------------	--------------	-------------

• UL 51	4A listed			
Plate Style	(1) Decorator Opening	(1) Duplex Opening	(2) Extron® MAAP Openings	(2) Extron® Openings
Cat. No.	FBMPREC	FBMPDUP	FBMPMAAP	FBMPAAP
		00		
Plate Style	(2) 1U Hubbell iStation Openings	(1) 1.5U Hubbell iStation Opening	(1) Simplex Opening 1.40 in. Diameter	(1) Twist-Lock® Opening 1.60 in. Diameter
Cat. No.	FBMP2IM	FBMP15IM	FBMP139	FBMP156
Plate Style	1-Gang Blank	Cable Feed Through with Bushing	(1) Opening for TracJack® or Series II®	(1) Opening w/ Hubbell ISF6 Frame for Keystone Jacks
Cat. No.	FBMPBNK	FBMPFT	FBMPTRAC	FBMP6KS
		0		1









# **SystemOne for Raised Access Floors**

# **Hubbell SystemOne 4-Gang Round Raised Access Floor Box**

With an 8 in. diameter, the Hubbell SystemOne 4-Gang Round Recessed Floor Box is ideal for use in raised access floors with pre-cut tile or wood floor coverings. With a variety of finish selections, the round covers blend in with the flooring and overall design of the building. Deep, 2 ¾ in. wiring compartments are ready to accommodate today's most advanced, high-performance power, data, and AV needs to supply reliable connectivity.

#### Cover

- 180° cover opening
- Two large cable egress doors
- UL scrub water compliant
- Die cast aluminum cover construction
- All covers are ADA compliant





Incorporates four equally sized device mounting plates that accommodate NEMA devices and an array of 3rd party modules.



#### Box

- Fits in 8 in. diameter air diffuser holes
- 16 gauge galvanized sheet metal construction
- Individual grounding screws for each gang
- 2 in. knock-out on the bottom allows for large amounts of data and/or AV devices
- Mounts in tiles ¾ in. to 2 in. thick



# 4-Gang Round Floor Boxes, Covers and Plates



#### **RAFB4 Series – Round Floor Box**

Includes:

Base box shipped with temporary install cover

Catalog Number	Cover Series	Depth	Tile Thickness	Plate Depth	Knockouts	Diameter
RAFB4BASE	CFBS1R8	6 ¼ in.	¾ in 2 in.	2 ¾ in.	¾ in 2 in.	8 in.



#### **RAFB4 Series - Round Floor Box with Cover**

Includes:

• RAFB4BASE and 8 in. cover

	Catalog
Cover Finish	Number
Brushed Aluminum	RAFB4ALU
Black Powder Coated	RAFB4BLK
Brass Plated	RAFB4BRS
Bronze Plated	RAFB4BRZ
Satin Nickel Plated	RAFB4NKL



#### **RAFB4 Series - Plates**

All RAFB4SP series plates are powder coated white

Plate Style	(1) Decorator	(1) Duplex	Blank	
Cat. No.	RAFB4SPDECO	RAFB4SPDUPLEX	RAFB4SPBLANK	
		0		
Plate Style	(1) Simplex Opening 1.40 in. Dia.	(1) Twist-Lock® Opening 1.60 in. Diameter	(1) Hubbell iStation Opening for 3 Units	
Cat. No.	RAFB4SPTL14	RAFB4SPTL16	RAFB4SP3UIS	
Plate Style	Opening to Accept Bezels for Ortronics TracJack®	(3) Extron® MAAP Modules	(2) Extron® AAP Modules	
	RAFB4SPORT	RAFB4SP3MAAP	RAFB4SP2AAP	









Extron® is a registered trademark of Extron Electronics.
Crestron® is a registered trademark of Crestron Electronics, Inc.
FSR® is a registered trademark of FSR Inc.
TracJack®, Series II® and Ortronics® are registered trademarks of Ortronics/Legrand.



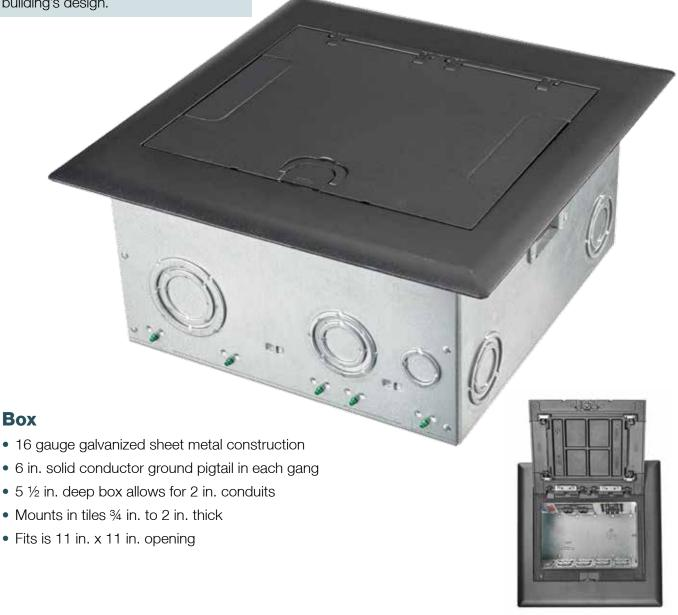
# **SystemOne for Raised Access Floors**

## **Hubbell SystemOne 10-Gang Rectangular Raised Access Floor Box**

Designed to serve high-capacity, multi-service applications, the 10-Gang floor box supports installation with an array of Hubbell power, data and AV devices. Third-party mounting plates are available for other manufacturers' devices, including FSR®, Crestron® and Extron®. A 5 ½ in. box depth offers great capacity for connectivity, with the ability accept 2 in. conduit to meet growing AV and data needs. The rectangular covers come in a variety of colors and finishes to enhance any building's design.

#### Cover

- 180° cover opening
- Two large cable egress doors
- Listed to UL 514A and UL scrub water compliant
- Die cast aluminum cover construction
- All covers are ADA compliant





# 10-Gang Floor Rectangular Boxes, Covers and Plates



#### **AFB10G Series – Rectangular Box**

- Designed for wood and tile applications
- 5 ½ in. deep box allows for 2 in. conduits ideal for furniture feed applications

Catalog	Box	Knockouts	Box	Max Tile	Plate	Device	Cover
Number	Type		Depth	Thickness	Depth	Volume	Series
AFB10G55 AFB10G55CHI	Standard Chicago	½ in. to 2 in. None	5.5 in.	2.0 in.	2.5 in	57.5 cu. in.	10GAFB



#### **Rectangular Covers** (for use with raised access tiles and wood floors)

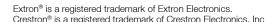
- Die cast construction available in five finishes
- UL 514A listed
- Maximum static load of 1500 lbs with 2x safety factor\*

Finish	Surface Style Cover	Surface Style Cover with Insert	
Aluminum Powder Coated Black Powder Coated Brass Powder Coated Bronze Powder Coated Satin Nickel Powder Coated	10GAFBCVRALU 10GAFBCVRBK 10GAFBCVRBRS 10GAFBCVRBRZ 10GAFBCVRNK	10GAFBCVRALUC 10GAFBCVRBKC 10GAFBCVRBRSC 10GAFBCVRBRZC 10GAFBCVRNKC	



#### **CFB10 Series - Plates**

CFB1	0 Series – Pla	ites				
Plate	(1) Decorator	(1) Duplex		Decorator Opening Plate	(2) Openings to Accommodate	
Style	Opening	Opening	Blank	Including Hubbell ISF6GY	′ (6) Ortronics TrackJack®	
Cat. No.	FB10MPREC	FB10MPDUP	FB10MPBNK	FB10MPKEY	FB10MPTRAC	
		0.0		· HH		
Plate		* *	(4) Extron® AAP	For (6) 1U Hubbell	Replacement Spacer	
Style	(2) Decorator	Modules	Modules	iStation Modules	Around Wire-Way	
Cat. No.	FB10MP2A	FB10MPMAAP	FB10MPAAP	FB10MP2B	FB10MPX	
Plate Style	(1) Twist-Lock® ( 1.60 in. Dia. (Uses 2 Gangs)	Opening (1) Simplex Openin 1.40 in. Dia. (Uses 2 Gangs)	9 (2) Twist-Lock' 1.60 in. Dia. (Uses 3 Gangs)	Opening (2) Simplex Open 1.40 in. Dia. (Uses 3 Gangs)	ning (1) Opening for Appliance Receptacle (Uses 3 Gangs)	
Cat. No.	FB10TLA	FB10TLX	FB10TLB	FB10TLY	FB10MP3GAPP	
	•		••	••		
	(3) Twist-Lock® (		J , ,		(4) Single Service Openings	
Plate	1.60 in. Dia.	1.40 in. Dia.	, ,		Utilizing NEMA Wallplate	
Style	(Uses 5 Gangs)	(Uses 5 Gangs)			(Uses 5 Gangs)	
Cat. No.	FB10TLC	FB10TLZ	CFB10N	EMA	FB10MPNEMA4G	









<sup>\*</sup> Load applied through a 3 in. (76mm) mandrel in center of the cover.


# **HUBBELL SystemOne**

#### **Online Resources**



#### **BIM Models**

Visit www.hubbell-wiring.com or seek.autodesk.com to download all Hubbell Wiring device BIM Models.



# Customer and Technical Drawings

Customer and technical drawings and installation instructions can be downloaded at www.hubbell-wiring.com.



#### Delivery Systems eTour

This interactive, virtual tour of a city demonstrates where and how Hubbell products can be deployed in the floor, through the floor, on the wall, on the surface and from floor to ceiling and demonstrates solutions in these spaces. Visit www.hubbell-wiring.com to take the tour.

Available Literature
Hubbell offers an extensive
literature library for product
support. Downloadable
PDFs are available online.



Hubbell SystemOne Recessed 4, 6 and 8-Inch Fire-Rated Poke-Throughs



Hubbell SystemOne Selector Wheel



www.hubbell-wiring.com www.hubbell-premise.com






# **HUBBELL SystemOne**

### Online Resources



**BIM Models** 

Visit www.hubbell-wiring.com or seek.autodesk.com to download all Hubbell Wiring device BIM Models.



### **Customer and Technical Drawings**

Customer and technical drawings and installation instructions can be downloaded at www.hubbell-wiring.com.



#### Delivery Systems eTour

This interactive, virtual tour of a city demonstrates where and how Hubbell products can be deployed in the floor, through the floor, on the wall, on the surface and from floor to ceiling and demonstrates solutions in these spaces. Visit www.hubbell-wiring.com to take the tour.

Available Literature Hubbell offers an extensive literature library for product support. Downloadable PDFs are available online.



Hubbell SystemOne Recessed 4, 6 and 8-Inch Fire-Rated Poke-Throughs



**Hubbell SystemOne** Selector Wheel



www.hubbellonline.com






# **HUBBELL SystemOne**

#### **Online Resources**



#### **BIM Models**

Visit www.hubbell-wiring.com or seek.autodesk.com to download all Hubbell Wiring device BIM Models.



# Customer and Technical Drawings

Customer and technical drawings and installation instructions can be downloaded at www.hubbell-wiring.com.



#### Delivery Systems eTour

This interactive, virtual tour of a city demonstrates where and how Hubbell products can be deployed in the floor, through the floor, on the wall, on the surface and from floor to ceiling and demonstrates solutions in these spaces. Visit www.hubbell-wiring.com to take the tour.

Available Literature
Hubbell offers an extensive
literature library for product
support. Downloadable
PDFs are available online.



Hubbell SystemOne Recessed 4, 6 and 8-Inch Fire-Rated Poke-Throughs



Hubbell SystemOne Selector Wheel



info@hubbell.com.mx www.hubbell.com.mx



