

8F5K B 6M

5 DD"'6M

85H9.

"LL'897 # 5@± "\$%) "LLL 897 # 5@±"\$\$)

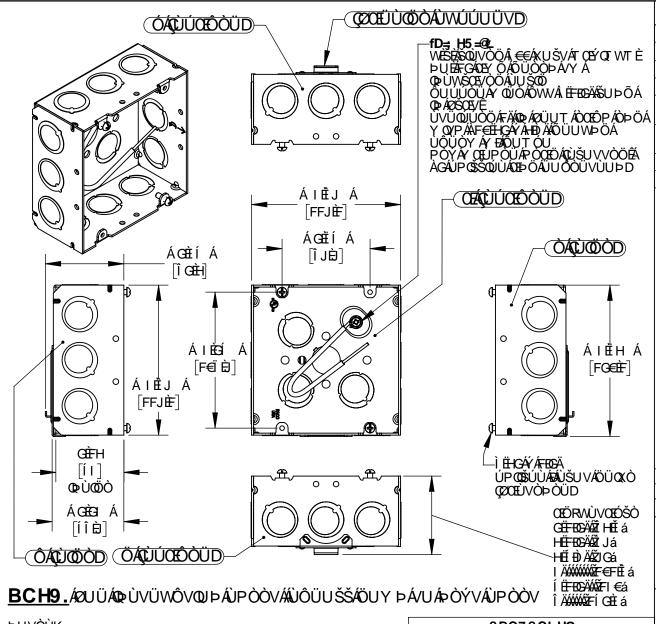
5B; @9±&°

IÓÃOÕÚ

FKH

ÞÈÈ

€ 80030€F



ÞUVÒÙK

ΗÈ

CEŠŠÁÖQT ÒÞÙQUÞÙÁQEÜÒÁQÞÁQÞÔPÒÙÁQEÞÖÆT GŠŠQT ÒVÒÜÙá

FÉ Œ ÓUÝÁKUŠWT ÒKÁ GÁD ÁŽIÌ ÌÈÁÔT á

QĐÔÔÙVÙÁQSŠÁ ËFFEFÎ ÄKÔU X ÔÜ ÙĒ €Ï Ü QĐÂBÁ €JÁ

ÚŒŲVŒŒĬŎĔŠĀĴŪŠÖĀĴŎĹŒĨŒĬŎŠŸ

۱È VIŠÁŠOÚ V ÒÖ ίÈ

SÞUŌSUWVÙÁDÞÆUÔŒVOUÞÆŒÆŒÖÁŒÖÔÒÙٌӊÒÆŒÜÁ Í ËFEÇÄÆFI€ÆBÂÄÄÆFÍŒEÆÓVWÖÙÁUÞŠŸ

	?BC7?CI HG		
	VÜŒÖÒÁÛŒÒ	ŠUÔŒ/Œ/Þ	ÛVŸÈ
	ÇFECÄÜLED ÄDÁVSU	ÓÆÔÆÖÆÖ	Н
	ÇFECÄÜLED ÄDÁVSU	OĐÁÇÙÒÒÁ>UVÒÁ D	Н
	F £©Ä∕S U	ŒÇÙÒÒÁ>UVÒà D	F
١.			

Instructions for using the RACO® Universal Box Stabilizer

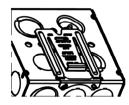
1-1/2" Deep Boxes

2-1/8" Deep Boxes

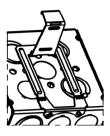


Bend center tab as shown

For 2-1/2" deep studs



Comes preset



Bend center tab as shown - 2 places

For 3-1/2" deep studs




Bend center tab as shown - 2 places

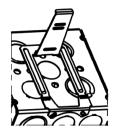


Bend center tab as shown

For 3-5/8" deep studs



Bend center tab as shown




Bend center tab as shown

For 4" deep studs



Bend center tab as shown



Bend both tabs as shown

For 5-1/2" deep studs



Bend both tabs as shown



Bend both tabs as shown

For 6" deep studs



Bend both tabs as shown

NOTICE: Bottom knockouts are NOT usable with the FS support.