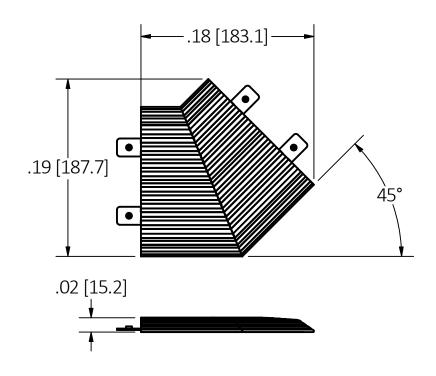
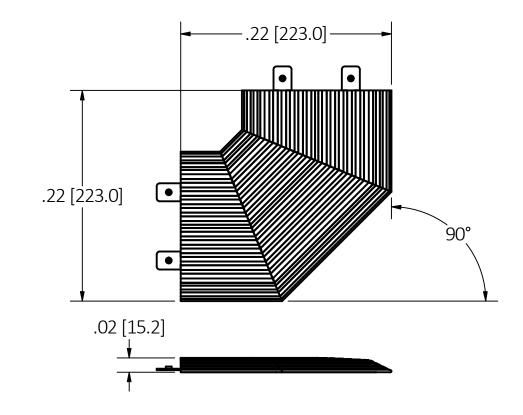
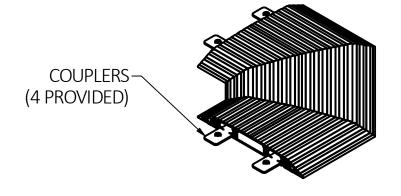
M-14214









45 DEGREE ELBOW FITTING

90 DEGREE ELBOW FITTING

NOTES:

COUPLERS-

(4 PROVIDED)

- 1) DIMENSIONS ARE INCHES[MM]
 2) THIS RACEWAY FITTING IS INTENDED FOR USE WITH HUBBELL HBLFMRxx SERIES FLOOR MOUNTED RACEWAY SYSTEM.

| CAT NO | DESCRIPTION | FINISH |
|------------|--|-------------|
| HBLFMC90A | FLOOR MOUNTED RACEWAY ELBOW,90 DEGREE,ALUMINUM | ANODIZED |
| HBLFMC90DG | FLOOR MOUNTED RACEWAY ELBOW,90 DEGREE, DARK GRAY | POWDER COAT |
| HBLFMC45A | FLOOR MOUNTED RACEWAY ELBOW,45 DEGREE,ALUMINUM | ANODIZED |
| HBLFMC45DG | FLOOR MOUNTED RACEWAY ELBOW,45 DEGREE,DARK GRAY | POWDER COAT |

| 1 | RELEASED PER DCN# | EMD 11/6/19 | 11/6/10 |
|-----|-------------------|-------------|---------|
| 1 | 191120105745 | | 11/6/19 |
| REV | DESCRIPTION | APP | DATE |

LIST OF PARTS

MATERIAL

THERMOPLASTIC

ALUMINUM

ALUMINUM

GALV. STEEL

DESCRIPTION

ELBOW BASE

ELBOW EDGE

COUPLER

ELBOW COVER

THE DESIGN AND DIMENSIONS OF THE PRODUCT SHOWN ON THIS DRAWING ARE SUBJECT TO CHANGE WITHOUT NOTICE. DIMENSIONS ARE IN INCHES [mm].

TITLE

ELBOW FITTING, FLOOR MOUNTED **RACEWAY**



WIRING DEVICE-KELLEMS **HUBBELL INCORPORATED** SHELTON, CT

TOLERANCES UNLESS
OTHERWISE SPECIFIED
.XX = ± .01
.XXX= ± .005
ANGLE TOL. ±2'

EMD 1/4 CHK. BY DATE 11/6/19

CAGE CODE 74545

M-14214

DIMENSION SHEET FOR CAT. NO.

SEE TABLE

FINISH

SEE TABLE