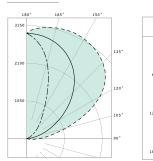


PRODUCT OVERVIEW

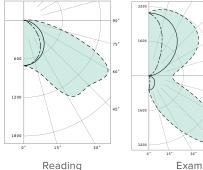
The Remedi bed light has a unique design capable of addressing the ambient, reading, examination and night lighting needs for the patient and medical staff. With four distinct optical compartments and an open design, there is no need to physically manipulate any portion of the luminaire - a time saver for the caregiver and safer for the patient. A variety of options are available to allow configuration to fit the requirements for varied healthcare applications.

APPLICATIONS

- Patient Rooms
- Examination Rooms
- Pre- and Post-Op Areas
- Physician's Offices
- Clinics



CANDELA PLOT



OPTIONS INCLUDE



Pull Switch

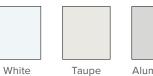
Integral LVC (patient pillow switch by others)

3-Way Night Light Switch

Ambient

LECEND 0-deg 90-deg 180-deg

Additional photometric and performance information can be found at www.hubbellhealthcare.com



AVAILABLE FINISHES

Aluminum

DIMENSIONS

