CATALOG #:

LTV81

FEATURES

· Sealed IP68 LED light engine

KIMLIGHTING®

- · Bluetooth connectivity for remote control aiming and dimming
- Free Mobile App for Android and iOS
- · Easy to install and pair devices
- Advanced thermal management provides long life in excess of 100,000+ hours
- Runs cool to the touch less than 40°C







CONTROL TECHNOLOGY





Lightvaut8 Flat Frame, Stainless Steel, Rock Guard, Half Shield, Eyeball

RELATED PRODUCTS

8 LTV8FF RGBW

8 LTV8SS

8 LTV8SS RGBW

SPECIFICATIONS

HOUSING:

- Pour Box rough-in housing for installation below grade
- High temperature UV resistant thermal plastic, 3/16" minimum wall, black
- Includes a splice box with molded plastic splice cover and silicone gasket
- Three 1" NPT in bottom for through wiring on LTV81 and LTV82
- Two 1" NPT in bottom for through wiring on LTV83. 107 cu. in. splice area for LTV81
- 52 cu. in. splice area for LTV82. 24 cu. in. splice area for LTV83
- Rough-in housing supplied with a protective aluminum debris shield and includes an orientation label for proper installation alignment. This allows for clean and easy installation in concrete pad or soil. Pour Box can be shipped separately as a quick-ship if requested
- One-piece impregnated cast bronze component module is fully sealed and secured to the face trim from the underside
- A high temperature, anti-siphon, IP68 sealed cable extends from the component module to the splice box inside the housing
- The fully assembled component module is secured to the housing with (4) 1/4-20 tamperresistant and high grade stainless steel fasteners
- One-piece cast bronze lens ring fastens to the component module from the underside and provides a flat surface
- Slip Resistant Lens (SR) and Rebar Cage Anchor (RCA81)
- When installed in concrete, fixture will withstand drive-over by vehicles weighing up to 4,500 lb.

OPTICS

- Spot (SP), Narrow Flood (NF), and Wall Wash (WW) optical modules are adjustable up to 15° utilizing a Bluetooth enabled motor assembly
- Clear 5/16" thick tempered glass lens and silicone gasket is retained securely within the component module

ELECTRICAL

- All electronic components are UL and CSA recognized and are mounted directly to the component module for maximum heat dissipation and modularity. Driver is IP67 with -30°C minimum temperature rating
- Product comes standrd with a UL Recognized 10kA surge protector

CONTROLS

 Standard fixtures dimming range is from 10% to 100% and be compatible with 0-10V, user-defined, control devices



BLUETOOTH:

- Integral Bluetooth module used to adjust optics and dim fixture to desired setting when paired with KIM LTV8 Remote App via cellular/ tablet device
- Fully qualified Bluetooth 1.1, 1.2, 2.0, 2.1. Bluetooth v2.0+EDR compatible with Android devices running Android Gingerbread API level 9 forward. Bluetooth 4.0 LE compatible with iOS devices - iPhone 4S and later, 5th generation iPod touch, the iPad Mini and the 3rd generation and later of the full size iPad with iOS 5 or later

BLUETOOTH (CONTINUED)

 Bluetooth Apps are available for Apple iOS and Google Android mobile devices and are downloadable via the internet at Apple App Store or Google Play

CAUTION:

 Fixtures must be grounded in accordance with national, state and/or local electrical codes. Failure to do so may result in serious personal injury

CERTIFICATIONS AND LISTINGS

- Listed to UL1598 and UL8750 25°C ambient operation
- SASO Certified for LTV82/83
- IP68 rated
- IEC 66262 Mechanical Impact Code IK09
- CISPR 15 Compliant, per product standard EN 55015:2013
- · RoHS compliant

WARRANTY

- 5 year warranty
- See <u>HLI Standard Warranty</u> for additional information

KEY DATA						
Lumen Range	988–3878					
Wattage Range	14–44					
Reported Life (Hours)	L70/60,000					







DATE:	LOCATION:
TYPE:	PROJECT:
11FL.	TROJECT.
CATALOG #:	

ORDERING GUIDE

Example: LTV81-FF-NF-18L-4K-UV-SR-RCA81 CATALOG #

HOUSING

LTV81															
Model		Style		Distr	ibution	Sour	ce	Color	Temperature	Volta	ages	Len	Options ²	Rebar C	age Anchor
LTV81	13" Dia.	FF	Flat Frame	SP	Spot	36L	36 LEDs	3K	3000K	UV	120-277V	SR	Slip-Resistant	RCA81	for LTV81
		ss	Stainless Steel	NF	Narrow Flood	18L	18 LEDs (EB only)	4K	4000K			PL	Prismatic Lens		
		HS	Half Shield	ww	Wall Wash			5K	5000K						
		RG	Rock Guard												
		EB	Eyeball ¹												

Eyeball fixture comes only with 18 LED.
 All lens options are integral parts of component module and must be installed at factory.







DATE:	LOCATION:

PROJECT:

CATALOG #:

TYPE:

DELIVERED LUMENS

LTV81FF

Optical Module	Source	Color Temp.	Absolute Lumens	Center Beam Candle Power*	Voltage	Total System Watts	Max. Amps	Beam Angle (50%) H x V	Field Angle (10%) H x V	NEMA Type
		3K	3529	42861						
SP		4K	3617	45492			.350 for 120V	12.9 x 12.9	26.4 x 26.4	2H x 2V
		5K	3658	46015		42W	.202 for 208V			
		3K	2911	3248		4200	.175 for 240V	46 x 54.6	79.9 x 83.8	5H x 5V
NF	36L	4K	2985	3310	UV		.152 for 277V			
		5K	3020	3379						
		3K	3739	6083			.367 for 120V			
WW		4K	3835	6239		44W	.212 for 208V .183 for 240V	53.1 x 28.2	102.5 x 61.1	6H x 4V
		5K	3878	6309			.159 for 277V			

LTV81SS

Optical Module	Source	Color Temp.	Absolute Lumens	Center Beam Candle Power*	Voltage	Total System Watts	Max. Amps	Beam Angle (50%) H x V
		3K	3529	42861				
SP		4K	3617	45492			.350 for 120V .202 for 208V .175 for 240V .152 for 277V	12.9°
		5K	3658	46015		42W		
		3K	2911	3248				
NF	36L	4K	2985	3310	UV			46°
		5K	3020	3379				
		3K	3739	6083			.367 for 120V	
WW		4K	3835	6239		44W	.212 for 208V .183 for 240V	53.1°
			3878	6309			.159 for 277V	

LTV81RG

Optical Module	Source	Color Temp.	Absolute Lumens	Center Beam Candle Power*	Voltage	Total System Watts	Max. Amps	Beam Angle (50%) H x V
		3K	2399	26821				
SP		4K	2462	27423			.350 for 120V .202 for 208V .175 for 240V .152 for 277V	13.3°
		5K	2488	28026		42W		
		3K	2036	2368				
NF	36L	4K	2088	2436	UV			44.3°
		5K	2111	2453				
		3K	2522	4097			.367 for 120V	
WW		4K	4K 2585 4201	44W	.212 for 208V .183 for 240V	49.3°		
		5K	2616	4250			.159 for 277V	

LTV81HS

Optical Module	Source	Color Temp.	Absolute Lumens	Center Beam Candle Power*	Voltage	Total System Watts	Max. Amps	Beam Angle (50%) H x V
		3K	3418	42371				
SP		4K	3507	43660			.350 for 120V .202 for 208V .175 for 240V .152 for 277V	12.9°
		5K	3543	45983		42W		
		3K	2627	3228		4200		
NF	36L	4K	2695	3317	UV			49.3°
		5K	2724	3412				
		3K	3489	6032			.367 for 120V	
WW	ww	4K	3578	6187		44W	.212 for 208V	52.3°
		5K	3619	6257	_		.183 for 240V .159 for 277V	

KEY: FF = Flat Frame, SS = Flat Frame, RG = Rock Guard, HS = Half Shield, EB = Eyeball, SP = Spot, NF = Narrow Flood, WW = Wall Wash (PicoPrism*), 36L = 36 LEDs, 18L = 18 LEDs, 16L = 16 LEDs, 12L = 12 LEDs, 3K = 2800K to 3175K, 4K = 3800K to 4600K, 5K = 4600K to 5600K, UV = Universal Voltage shall range from 120V-277V with a ±10% tolerance.

* The SP and NF are based on Candela exiting unit straight up. The WW is for highest candela angle.







DATE:	LOCATION:
TYPE:	PROJECT:
CATALOG #	

DELIVERED LUMENS

LTV81EB

Optical Module	Source	Color Temp.	Absolute Lumens	Center Beam Candle Power*	Voltage	Total System Watts	Max. Amps	Beam Angle (50%) H x V	
		3K	1956	42861					
SP		4K	2007	45492			.350 for 120V .202 for 208V .175 for 240V .152 for 277V	12.9 x 12.9	
		5K	2030	46015		42W			
		3K	1612	3248					
NF	18L	4K	1653	3310	UV			46 x 54.6	
		5K	1672	3379					
		3K	1826	6083			.367 for 120V		
WW		4K	1872	6239		44W	.212 for 208V .183 for 240V	53.1 x 28.2	
		5K	1895	6309			.159 for 277V		

KEY: FF = Flat Frame, SS = Flat Frame, RG = Rock Guard, HS = Half Shield, EB = Eyeball, SP = Spot, NF = Narrow Flood, WW = Wall Wash (PicoPrism*), 36L = 36 LEDs, 18L = 18 LEDs, 16L = 16 LEDs, 12L = 12 LEDs, 3K = 2800K to 3175K, 4K = 3800K to 4600K, 5K = 4600K to 5600K, UV = Universal Voltage shall range from 120V-277V with a ±10% tolerance.

* The SP and NF are based on Candela exiting unit straight up. The WW is for highest candela angle.





INGRADE

LOCATION: DATE: TYPE: PROJECT:

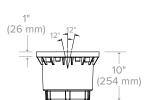
CATALOG #:

Bottem View

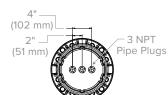
DIMENSIONS

Top View

LTV81FF Ø 13" (323 mm)



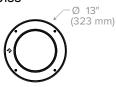
Side View

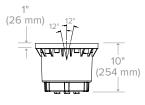


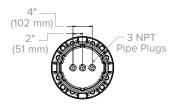


ISO View

LTV81SS



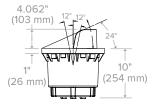


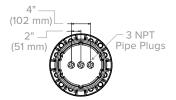




LTV81HS



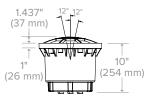


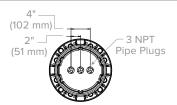




LTV81RG

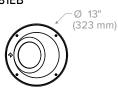


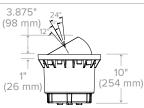


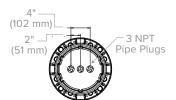




LTV81EB









LIGHT DISTRIBUTIONS:







Spot (SP) Narrow Flood (NF) Wall Wash (WW)

ELECTRICAL DATA

Spectroradiometric

	3K	4K	5K
Correlated Color Temp. CCT (K)	2800K to 3175K	3800K to 4600K	4600K to 5600K
Color Rendering Index (CRI)	≥72	≥72	≥72
Power Factor	>.90	>.90	>.90

L70 Data

	Calculated	Reported*
350 mA	100,000	60,000

