



DATE: LOCATION: TYPE: PROJECT: CATALOG #:

tradeSELECT[®]

FEATURES

- ALF 6 energy-efficeint six LEDs produce 905 lumens at 5000K
- ALF 12 energy-efficeint twelve LEDs produce 1905 lumens at 5000K
- Wide 110 degree lateral spread covers three times the set back distance with uniform light
- Tempered and impact resistant glass lens with decorative silk screen seals to housing with silicone gaskets
- Universal ½ swivel knuckle has serrated teeth for sure aiming
- · Listed to UL 1598 for use in wet locations



RELATED PRODUCTS

 8 Ratio RFL1
 8 Ratio RFL2
 8 Ratio RFL3

 8 Ratio RFL4
 8 Ratio RFL5
 9 Colt Flood

IP64 IP65

SPECIFICATIONS

CONSTRUCTION

- Low copper extruded aluminum construction provides long life in outdoor ground mounted applications
- Ribbed design adds styling while dissipating LED and driver heat, providing longer component life
- Tempered and impact resistant glass lens with decorative silk screen seals to housing with silicone gasket
- Dark Bronze powder paint finish provides durable and lasting appearance

OPTICS

- Six or twelve LEDs produce 1122 or 2303 lumens at 5000K
- Wide 6 x 5 beam spread covers three times the set back distance with uniform light

INSTALLATION

- Knuckle mount: Universal ½" 14 NPS swivel knuckle has serrated teeth for sure aiming
- Knuckle threads are brass insuring quality installation and corrosion resistance

ELECTRICAL

- Universal voltage driver is 120-277V* (In Canada, ALF should be used for voltages 120-240 only), 50/60hz, with 10.2 input watts (ALF-6LU) 20.9 input watts (ALF-12LU)
- Ambient operating temperature -40°C to

CERTIFICATIONS

- · Listed to UL 1598 for use in wet locations
- ALF-6 IP65
- ALF-12 IP64

WARRANTY

- 5 year limited warranty
- See <u>HLI Standard Warranty</u> for additional information

KEY DATA				
Lumen Range	1122–2303			
Wattage Range	10-21			
Efficacy Range (LPW)	110			
Fixture Projected Life (Hours)	50K			
Weights lbs. (kg)	4.0-8.0 (1.8-3.6)			

ORDERING GUIDE

STOCK ORDERING INFORMATION

Catalog Number	Lumens	Wattage	LED Count	сст	Voltage*	Distribution	Mounting	Finish
ALF-6LU-5K-BZ	1122	10.2W	6	5000K	120-277V	Wide 6x5	1/2" Knuckle Mount	Bronze
ALF-12LU-5K-BZ	2303	20.9W	12	5000K	120-277V	Wide 6x5	1/2" Knuckle Mount	Bronze

^{*} Unit should not be used above 240V in Canada





DATE:	LOCATION:
TYPE:	PROJECT:
CATALOG #:	

PERFORMANCE DATA

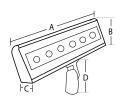
# Of LEDs	Nominal Wattage	ССТ	Lumens	Dist. Type	LPW
6	STD. (470mA)	5K	1122	6x5	110
12	STD. (460mA)	5K	2303	6x5	110

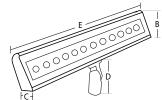
^{*} Lumen value are from photometric tests performed in accordance with IESNA LM-79-08. Data is considered to be representative of the configurations shown. Actual performance may differ as a result of end-user environment and application

ELECTRICAL DATA

	# OF LEDS	Drive Current (mA)	Input Voltage (V)	System Power (W)	Oper. Current (Amps)	Power Factor
	6	STD. (470mA)	120	10.1	0.09	0.97
	0	31D. (470IIIA)	277	12.5	0.06	0.78
	12	STD. (470mA)	120	21.0	0.18	0.98
1		31D. (47011A)	277	25.5	0.12	0.78

DIMENSIONS



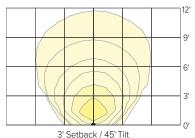


Α	В	С	D	Е
12.0"	3.5"	1.5"	3.5"	24.0"
(305mm)	(89mm)	(38mm)	(89mm)	(610mm)

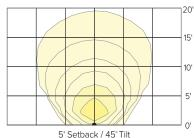
PHOTOMETRY

The following diagrams represent the general distribution options offered for this product. For detailed information on specific product configurations, see website photometric test reports.

ALF-6LU FLOOD



ALF-12LU FLOOD



ADDITIONAL INFORMATION

SHIPPING INFORMATION

Catalan	C M//ten//	(Carton Dimension	S	Cartan Otronau
Catalog Number	G.W(kg)/ CTN	Length Inch (cm)	Width Inch (cm)	Height Inch (cm)	Carton Qty. per Master Pack
ALF-6LU	9.7 (4.4)	18.5 (47)	14.3 (36.5)	5.7 (14.5)	2
ALF-12LU	6.5 (3.0)	24.8 (63)	8.8 (22.5)	3.14 (8)	1

USE OF TRADEMARKS AND TRADE NAMES

All product and company names, logos and product identifies are trademarks ™ or registered trademarks ® of Hubbell Lighting, Inc. or their respective owners. Use of them does not necessarily imply any affiliation with or endorsement by such respective owners.

